VIRGINMEYUK

Full Year 2019 Financial Results



03 Highlights

06 Financial Results

23 Business Transformation

27 Outlook Q&A



Highlights

DAVID DUFFY

Chief Executive Officer



Group performance at a glance



Legacy conduct watershed

Robust capital position supports delivery of strategy and targets



Resilient operating performance in a competitive environment

NIM stabilising into FY2020



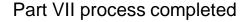
£53m of annual run-rate net cost savings delivered; <£780m on track

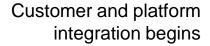
Asset quality stable



Resilient operating performance...

...strong progress on business transformation







Integration programme making good progress

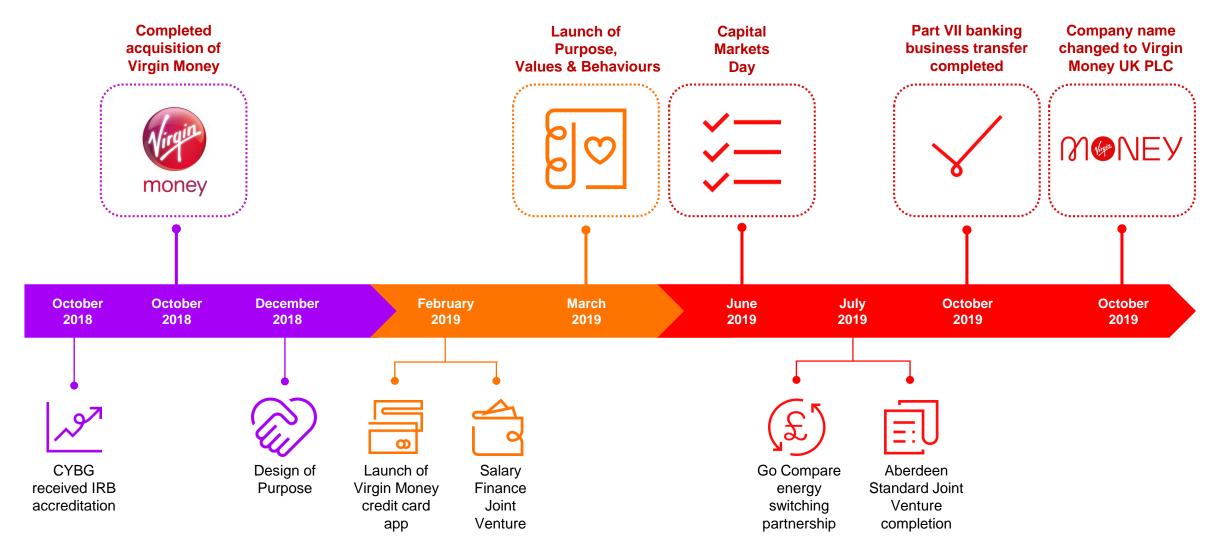


Business transformation gathering pace





A year of delivery for the Group





Financial Results

IAN SMITH

Chief Financial Officer

All financial results stated on a pro forma basis as if Virgin Money was acquired on 01-Oct-17 (actual completion 15-Oct-18)

Statutory P&L is provided in the appendix



2019 overview

Pioneering Growth	Delighted Cust & Colleagues	romers	Super Straightfo Efficiency	orward £	Discipline & Sustainability	(<u>%</u>)
Above System Asset Growth +4.5% +16.1%		Service Rankings		Rate Net Cost Achieved	, , ,	Return on Juity (RoTE)
Business Personal	Yorkshire Bank 5th	Clydesdale Bank 12th	£53	3m	10	.8%
Disciplined Mortgage Growth	Business	Personal				
+1.7%	Digital Adoption	Colleague Engagement	Operating Costs	Cost:Income Ratio	CET1 Ratio	Cost of Risk
Relationship Deposit Growth +7.1%	51%	76%	£942m	57%	13.3%	21bps

Net Interest Margin

1.66%

Underlying profit

£539m

Statutory loss after tax

£194m



Resilient operating performance

Underlying P&L (pro forma basis)	12 months to	12 months to	Change
£m	30 Sep 2019	30 Sep 2018	FY19 vs. FY18
Net interest income	1,433	1,457	(2)%
Non-interest income	206	228	(10)%
Total operating income	1,639	1,685	(3)%
Total operating and administrative expenses	(942)	(998)	6%
Bank levy	(5)	-	-
Operating profit before impairment losses	692	687	1%
Impairment losses on credit exposures	(153)	(106)	(44)%
Underlying profit before tax	539	581	(7)%
Net Interest Margin (NIM)	1.66%	1.78%	(12)bps
Cost of risk	21bps	15bps	(6)bps
Underlying cost-to-income ratio	57%	59%	2%pts
Underlying Return on Tangible Equity (ROTE)	10.8%	11.0%	(0.2)%pts
Underlying Earnings Per Share (EPS)	28.1p	29.8p	(1.7)p



Restructuring, acquisition and PPI drive loss for the year

P&L (pro forma basis)	12 months to	12 months to
£m	30 Sep 2019	30 Sep 2018
Underlying profit before tax	539	581
Exceptional items		
- Restructuring costs	(156)	-
- Acquisition costs	(189)	(39)
- Legacy conduct	(433)	(396)
- Other items	(26)	(62)
Pro forma (loss) / profit before tax	(265)	84
Statutory (loss) / profit after tax (15 Oct acquisition date)	(194)	(145)
Tangible Net Asset Value (TNAV) per share	249.2p	260.0p



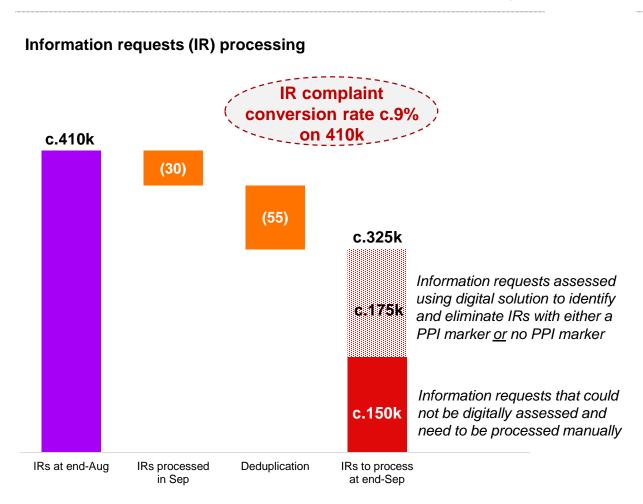
Acquisition costs include significant one-offs

Restructuring and acquisition cos	sts		12 months to		
	H1 2019	H2 2019	30 Sep 2019	Туре	Comments
Restructuring costs	(45)	(111)	(156)	Ongoing	c.£360m over three years (FY19 to FY21)
- Acquisition accounting	(67)	(20)	(87)	Ongoing	 c.£270m accounting unwinds over c.5 years
- Intangible asset write-offs	(127)	-	(127)	One-off	 Intangible asset write-offs relating to VMDB (£70m) and a post-acquisition review – capital neutral
- Mortgages EIR adjustment	80	-	80	One-off	 Harmonisation of mortgage accounting
- Virgin Money transaction costs	(55)	-	(55)	One-off	 Transaction costs incurred by Virgin Money prior to completion
Acquisition costs	(169)	(20)	(189)		
Restructuring and acquisition costs	(214)	(131)	(345)		

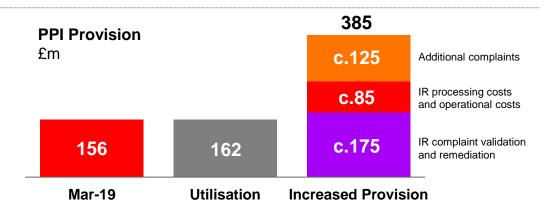


PPI increase reflects information request surge

Q4 £385m provision within £300m - £450m estimate range...



...reflecting c.9% conversion rate and cost efficiencies



c.£125m additional complaints

- c.50k PPI complaints outstanding as at end Sep-19
- c.£25m for Official Receiver complaints

c.£85m IR processing and operational costs

- c.150k information requests to be processed
- c.£65m operational costs to extend to Sep-2020

c.£175m IR complaint validation and remediation

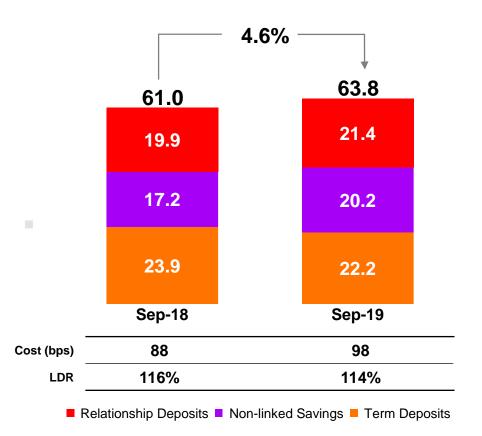
- c.325k IRs after Sep processing and deduplication
- Remaining complaint assumptions based on sampling:
 - c.27% of IRs convert into a complaint
 - c.40% complaint uphold rate



Diversified funding model drives deposit growth

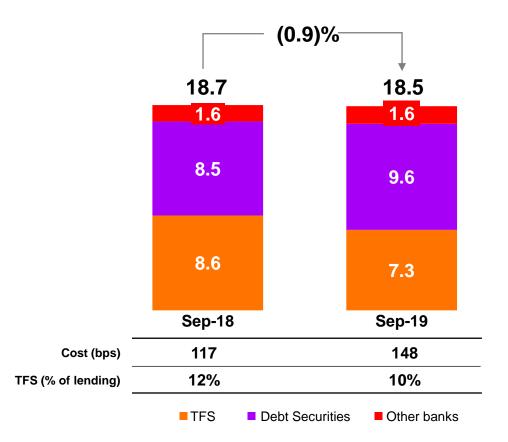
Growth in relationship deposits, mix well managed

Customer deposit balances £bn



Continued progress with MREL build and TFS refinancing

Wholesale balances £bn

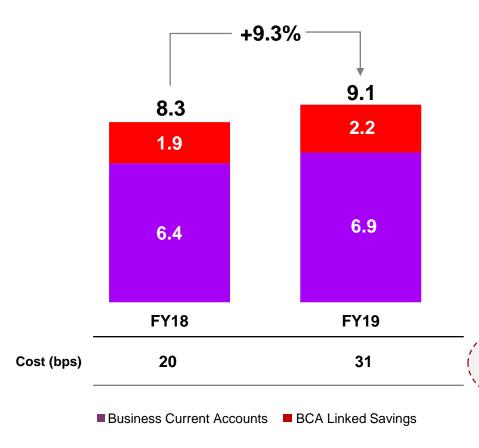


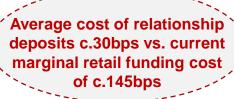
Good growth in relationship deposits

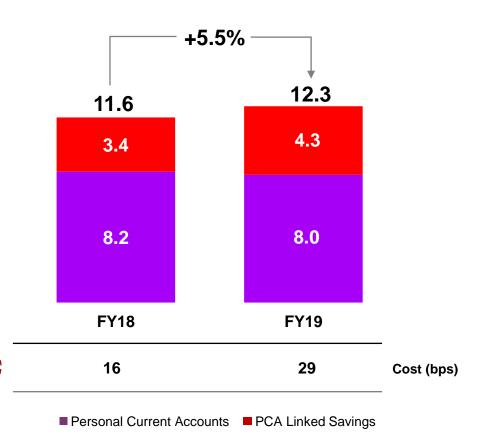
Good growth in Business current accounts & linked savings

Growth in Personal linked savings; VM current account launch to come



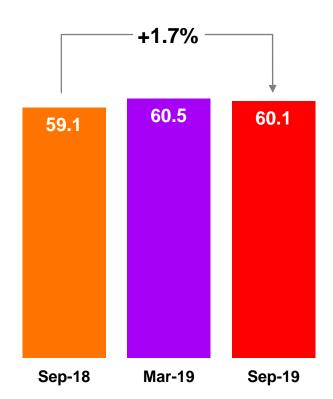






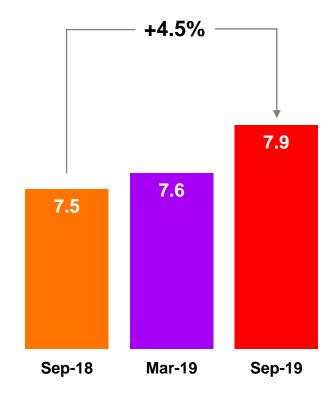
Lending growth in line with strategy

Mortgages £bn



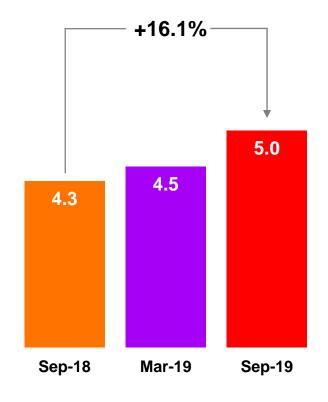
Disciplined mortgage growth in line with our strategy to preserve margin over volume

Business £bn



Strong Q4 growth reflecting pipeline timing and initial flow from RBS incentivised switching scheme

Personal £bn



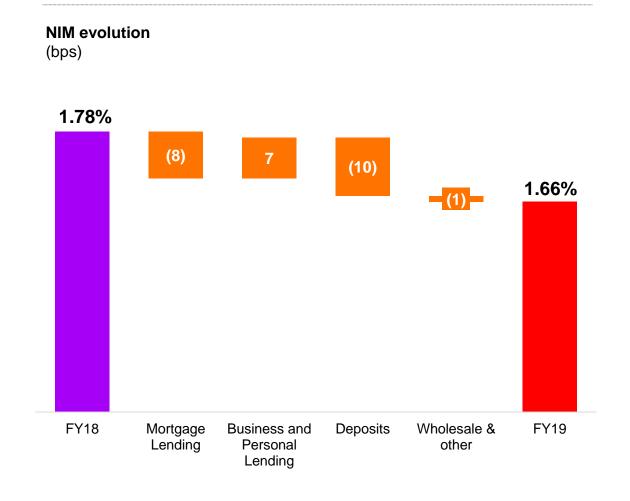
Strong growth primarily in credit cards as the Virgin Money proposition attracts high-quality customers

FY19 NIM as guided; impacted by mortgages & deposits

Mortgage book yield lower; Business & Personal increase

Average book yield (bps) (12) 269 257 Mortgages **FY18 FY19** +23 **Business** 417 394 FY18 **FY19** +85 Personal 769 684 FY18 **FY19**

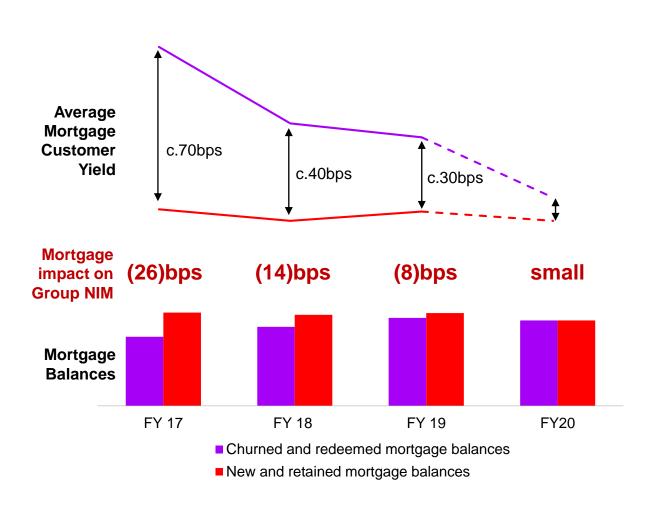
FY19 NIM impacted by mortgage pricing and deposit costs

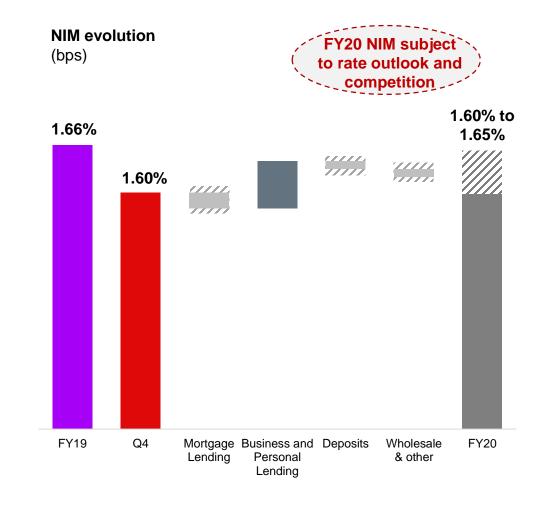


NIM stabilising into FY20; mortgage churn pressures to ease

FY20 mortgage impact reduces as pricing delta narrows

CMD strategic actions support stability of NIM into FY20

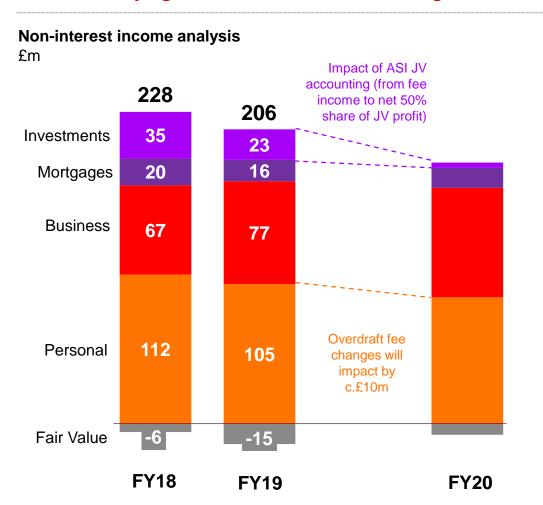






Stable fee income; structural changes into FY20

Stable underlying fees in FY19; structural change into FY20

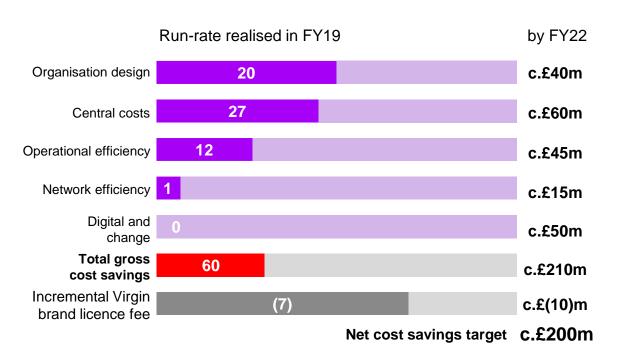


2019 growth in Business; adverse fair value movements

- Personal: continued fee income pressures partly offset by growth strategies in new areas such as Virgin Atlantic; 2020 will see a c.£10m impact from overdraft fee changes
- Business: targeted growth area drives improved fee income
- Investments: structural changes post-acquisition include reduction in annual management charge (c.£9m impact) and Q4 ASI JV accounting impact (c.£3m)
- Fair Value: adverse FV movements relating to hedging

Good progress on costs; savings target on track

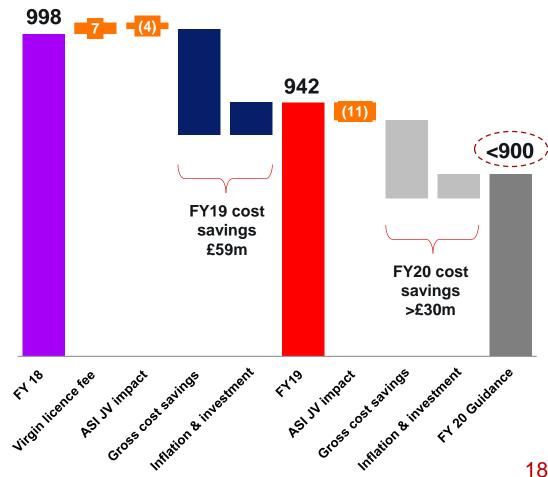
Transformation delivering run-rate savings as planned...



Restructuring cost phasing – c.£360m over three years

£156m	c.£140m	c.£65m
FY19	FY20	FY21

...on track for <£780m FY22 target; FY20 costs of <£900m







Cost of risk increase reflects IFRS9 and normalisation

Normalisation and IFRS9 adoption...

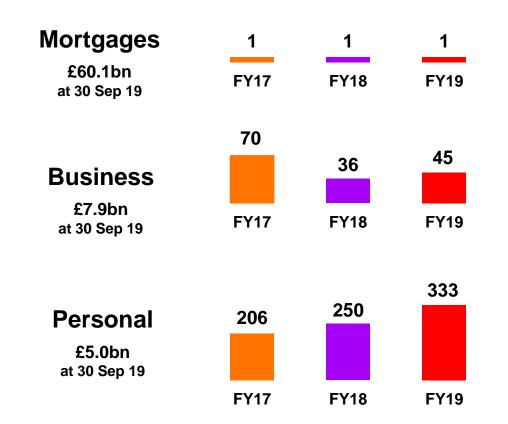
Cost of risk (bps)





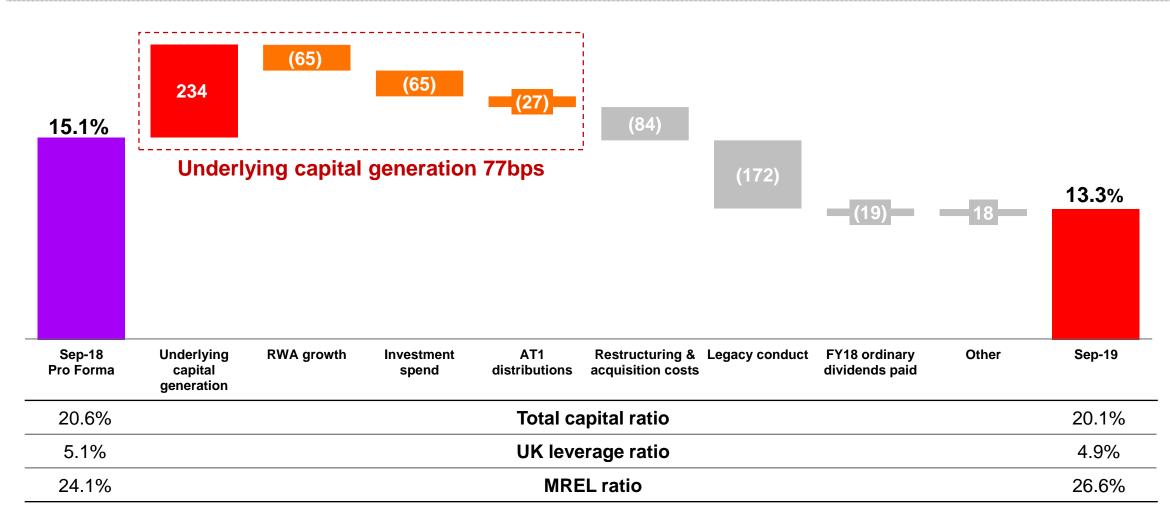
...drive increased gross cost of risk in Business and Personal

Gross cost of risk by division (bps)



Capital generation absorbed by exceptional costs

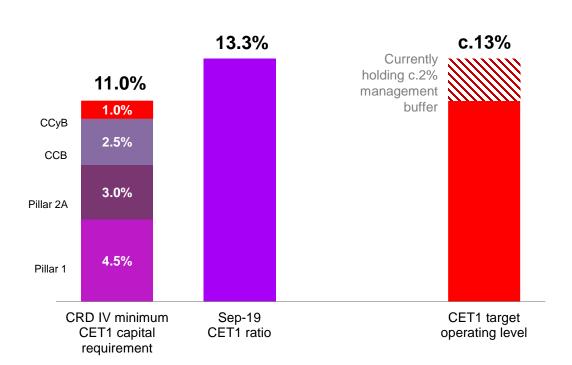
CET1 ratio evolution (bps)



Robust capital position supports strategy and targets

Significant buffer to CRD IV regulatory requirements...

...supports delivery of our strategy and targets



- CET1 ratio remains above medium-term operating level of c.13%
- Significant management buffer of c.2% above regulatory minimum capital requirement
- The Board has concluded it is prudent to conserve capital through the suspension of the ordinary dividend for FY19
- Robust capital position provides sufficient capacity to execute CMD strategy and deliver our targets
- Ordinary dividends will be reconsidered in 2020 having regard to capital generation



On track to deliver targets

FY2020 guidance

NIM

160-165bps

Underlying costs

<£900m

CET1 ratio operating level

c.13%

Dividend

Reconsider in FY20

Capital Markets Day strategy and targets reaffirmed



- 75% mortgages
- 15% business
- 10% personal

Ambition for asset mix in medium term



- Above system asset growth
- High single digit CAGR in relationship deposits
- <115% loan-to-deposit ratio</p>



- c.£200m net cost savings by FY22
- <£780m costs in FY22
- Mid 40%'s cost: income ratio in FY22



- <30bps cost of risk to FY22</p>
- c.13% CET1 ratio
- Sustainable returns



Statutory RoTE by FY22



CET1 generation p.a. by FY22

Progressive & sustainable

ordinary dividend, c.50% payout ratio over time

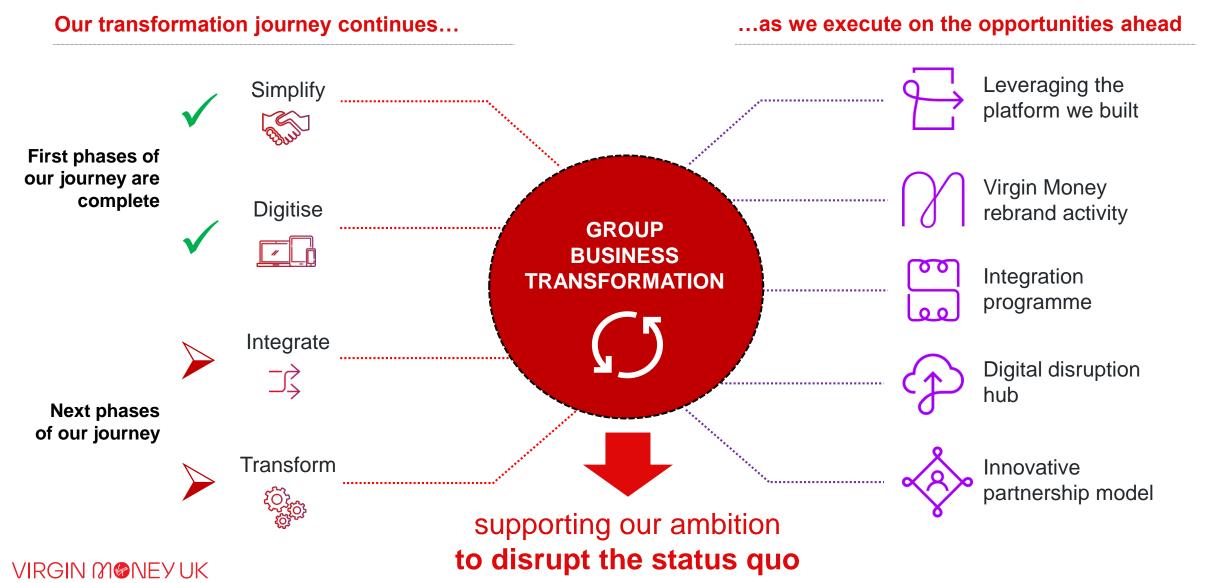
Business Transformation

LUCY DIMES

Group Business Transformation Officer



Business Transformation supports our strategic ambition




Disruption hub supports enhanced customer experience

New disruption hub to change how we innovate...

DISRUPTION HUB CAPABILITY

- ✓ Scaled capability of c.200-300 people
- ✓ Integrated, multifunctional teams across customer divisions and IT



 Rapidly innovate using an agile methodology to support high-speed delivery in weeks, not years



INNOVATIVE DIGITAL PLATFORM



...and will leverage our unique partnership models

UNIQUE VIRGIN GROUP PARTNERSHIP OPPORTUNITIES



FINTECH AND BIG TECH PARTNERSHIPS

Having already delivered





GoCompare

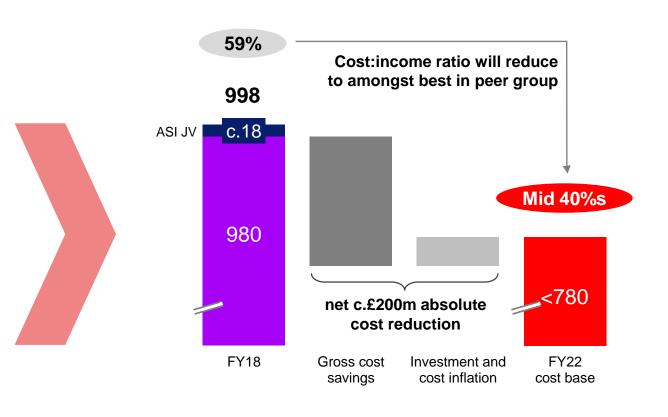


Transformation delivers c.£200m of net cost savings

FY 2020/21 actions support delivery of...

...our cost savings and efficiency targets

Workstream	Savings by FY22	2020/21 actions
Organisation design	c.£40m	 Deduplication of remaining senior management teams across divisions and functions
Central costs	c.£50m ⁽¹⁾	 ✓ Execution of head office property strategy ✓ Further rationalisation of duplicate suppliers ✓ Rationalisation of sponsorship arrangements
Operational efficiency	c.£45m	 ✓ Deduplication of operational teams in COO, Personal and Mortgages ✓ Deduplication of head office functional teams
Network efficiency	c.£15m	✓ Deduplication of remaining overlapping branches and associated FTE exits
Digital and change	c.£50m	 ✓ Leverage our platform to drive digital adoption ✓ Embed "make, buy or rent" sourcing approach ✓ Launch digital disruption hub in Newcastle





Outlook

DAVID DUFFY

Chief Executive Officer



The new Virgin Money comes to life in 2020

Enhanced customer relationship propositions

PERSONAL & MORTGAGES

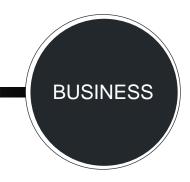


- ✓ Loyalty & rewards
- ✓ VM personal loans
- ✓ Enhanced VM credit cards
- ✓ Mortgage broker API connectivity

Official launch of the new Virgin Money brand



Launch Virgin Money for business customers






LEVERAGING THE VIRGIN BRAND'S 50TH BIRTHDAY CELEBRATIONS







- ✓ VM Business current account
 - ✓ VM Business lending
 - ✓ VM Business credit cards



The first Virgin Money current account lands next week









 FSMA Part VII banking business transfer process From next week


- We begin rebranding B as Virgin Money
- B customers can download the NEW Virgin Money app



- New Virgin Money current account available to all
- New Virgin Money high street stores in 3 major cities



We are delivering the disruptive force in banking





Q&A



Investor Relations Contact

Andrew Downey

Head of Investor Relations

Virgin Money UK PLC


t: +44 20 3216 2694

m: +44 7823 443 150

e: andrew.downey@virginmoneyukplc.com



Appendix



Statutory income statement

Statutory P&L	12 months to	12 months to
£m	30 Sep 2019	30 Sep 2018
Net interest income	1,514	851
Non-interest income	235	156
Total operating income	1,749	1,007
Total operating and administrative expenses	(1,724)	(1,130)
Bank levy	(5)	-
Operating profit / (loss) before impairment losses	20	(123)
Impairment losses on credit exposures	(252)	(41)
Statutory loss before tax	(232)	(164)
Tax credit	38	19
Statutory loss after tax	(194)	(145)



Pro forma balance sheet

£m

	at 30 Sep 2019	at 30 Sep 2018
Mortgages	60,079	59,074
Business	7,876	7,538
Personal	5,024	4,327
Total customer loans	72,979	70,939
Liquid assets and other	16,391	16,202
Other assets	1,629	1,407
Total assets	90,999	88,548
Customer deposits	63,787	60,963
Wholesale funding (excl. TFS)	11,164	10,038
TFS	7,342	8,637
Other liabilities	3,685	3,726
Total liabilities	85,978	83,364
Equity and reserves	5,021	5,184
Liabilities and equity	90,999	88,548



Pro forma risk weighted assets

£m

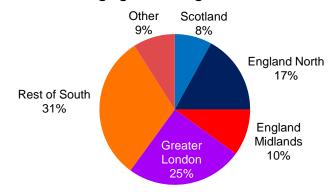
	at 30 Sep 2019	at 30 Sep 2018
Mortgages	8,846	8,794
Business	7,124	6,604
Personal	4,042	3,463
Other lending	1,045	1,122
Total credit risk	21,057	19,983
Credit valuation adjustment	192	243
Operational risk	2,606	2,523
Counterparty risk	191	194
Total RWAs	24,046	22,943
Total loans	72,979	70,939
Credit RWAs / total loans	29%	28%
Total RWAs / assets	26%	26%



Mortgage Portfolio – 2019

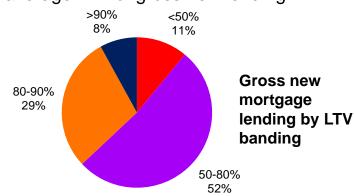
Mortgage lending location (1)

Gross new mortgage lending



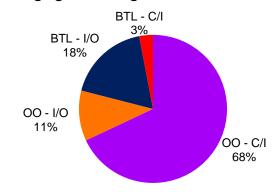
Loan-to-value of mortgage lending

- 57.2% average LTV of stock mortgage portfolio
- 69.6% average LTV of gross new lending

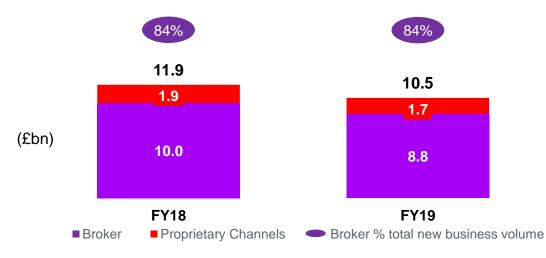


Repayment and borrower profile

Gross new mortgage lending



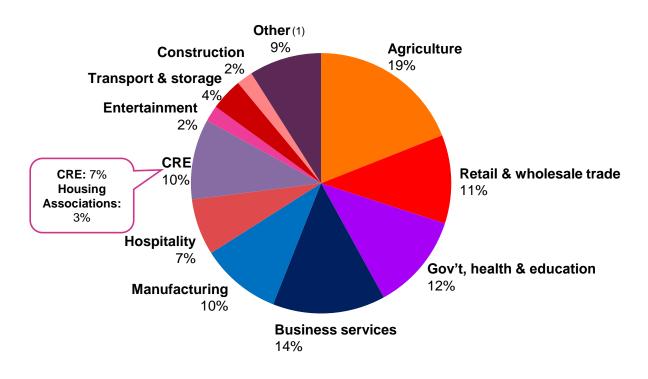
Gross new mortgage lending volumes



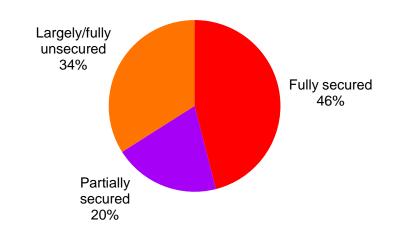


Business Portfolio - 2019


Business lending portfolio



Business lending portfolio by collateral cover



Business banking drawdowns





(£bn)

Prudent risk approach in higher growth lending

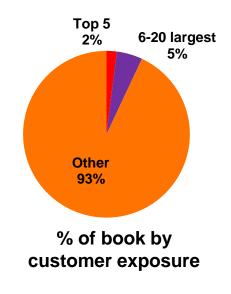
Business – no change in underwriting; diversified book

Credit risk profile discipline

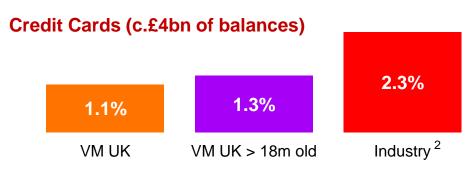
- Portfolio asset quality stable across FY17 to FY19 per eCRS⁽¹⁾
- Portfolio PD stable year-on-year
- Origination asset quality improved in FY19 per eCRS⁽¹⁾ profiling
- Business lending 30+DPD of 0.7% stable year-on-year

Diversified portfolio across sector and customer

- Portfolio diversified across 12 core sectors
- Maximum customer exposure limits (£50m) minimise concentrations



Personal – focusing on affluent, high quality card customers



% of credit cards 30+ days past due

- Lower arrears: VMUK 1.1%, industry⁽²⁾ 2.3%
- Lower customer indebtedness: VMUK debt to income of 23%, industry⁽²⁾ c.30%
- Lower persistent debt: 3.2% of VMUK accounts, industry⁽²⁾ 4.4%

Personal Loans (c.£1.0bn of balances)

- New application process and tightened risk criteria
- Arrears⁽³⁾ of 0.6% (0.7% FY18)
- Affordability and customer indebtedness stable

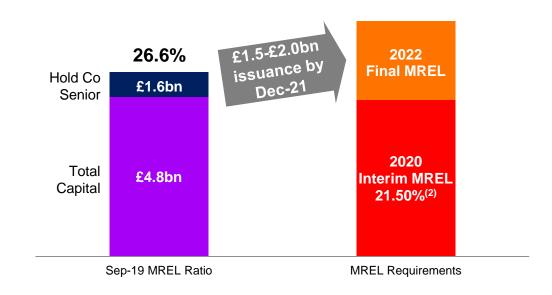
Group remains robustly capitalised

Robust capital position

£24.0bn of RWAs 13.3% 11.0% c.£550m 1.0% CCyB 2.5% **CCB** 3.0% Pillar 2A(1) 4.5% Pillar 1 Minimum CET1 capital Management buffer Sep-19 CET1 ratio requirement

- CET1 ratio above 13% target operating level
- Significant management buffer maintained
- Scope to further optimise capital requirements

Ahead of 2020 MREL requirements



- Comfortably ahead of 2020 interim MREL requirement
- Final MREL dictated by Dec-21 Pillar 2A
- Planned issuance of £1.5-£2.0bn by Dec-21

Group structure

Virgin Money UK PLC

(formerly named CYBG PLC)

Clydesdale Bank PLC +
business of Virgin Money plc
Combined)

Virgin Money Holdings
(UK) PLC



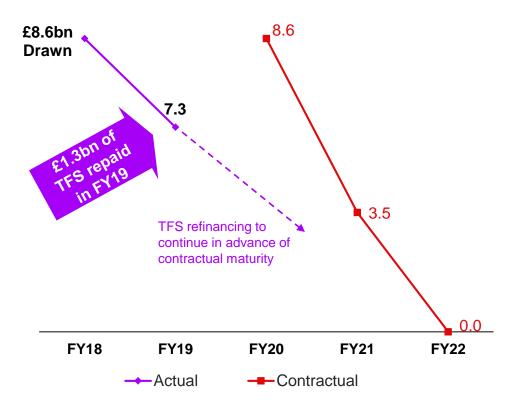


- On 21 October 2019, following approval by the Court of Session in Edinburgh, the FSMA Part VII transfer of the business of Virgin Money PLC to Clydesdale Bank PLC became effective:
 - Virgin Money is now a trading name of Clydesdale Bank PLC
 - No 'big bang' migration events; subsequent phased, low-volume, low-complexity integration
 - Balance Sheet of Virgin Money Holdings (UK) PLC is no longer material
- All regulatory capital and MREL issued by Virgin Money UK PLC (formerly named CYBG PLC):
 - No external debt remaining at Virgin Money Holdings (UK)
 PLC following successful consent solicitations in August 2019

Clear achievable TFS re-financing strategy

TFS repayment commenced in H1 2019...

TFS contractual vs planned repayment profile (£bn)



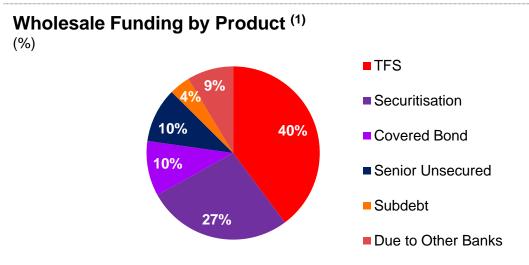
...to continue in advance of contractual maturity

- £1.3bn of TFS has been repaid to date, equivalent to 15% of the Group's drawings
- TFS refinancing to continue in advance of contractual maturity, broadly evenly split:
 - Growth in lower cost relationship deposits leveraging the combination of our leading technology, the Virgin brand and our expanded national distribution
 - Secured funding established presence in RMBS and Covered Bond markets
 - HoldCo senior issuance to meet MREL
- Steady-state wholesale funding requirement of approximately £3.0-3.5bn per annum

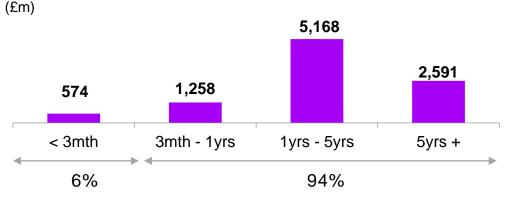


Continued diversification of wholesale funding

Full range of funding programmes...



Debt Securities in Issue by Maturity (1)



...diversification to continue

- Diversification of issuance across a range of formats, currencies and tenors
- Steady-state wholesale funding requirement of £3.0-3.5bn per annum
 - of which £0.5-1.0bn per annum to be MREL
 - remainder will be largely from Secured Funding sources
- OpCo senior to be used opportunistically
- Negligible short-term money market funding

Credit Ratings

- Fitch's long term issuer default rating for Clydesdale Bank upgraded to A- on 03 June 2019 following an increase in the qualifying junior debt buffer. In line with most UK peers, Fitch ratings are on Rating Watch Negative given Brexit risks
- The outlook on Virgin Money UK and Clydesdale Bank's Moody's ratings moved from 'positive' to 'stable' on 12 November 2019 following a revision in Moody's outlook for the UK Sovereign from 'stable' to 'negative'. Moody's view is that UK institutions have weakened and the UK's economic and fiscal strength are likely to be weaker going forward. It adjusted the ratings Outlook for 15 UK banks, including the Group.

		Credit Rating			Product	Programmes
		Moody's	S&P Global	Fitch Ratings		
Virgin Money UK PLC	Long-term	Baa3 / Stable	BBB- / Stable	BBB+ / Rating Watch Negative	Senior Unsecured, Subordinated Debt	GMTN, A\$ MTN
Virgin Money OK PLC	Short-term	P-3	A-3	F2	-	-
Clydesdale Bank PLC	Long-term	Baa1 ⁽¹⁾ / Stable	BBB+ / Stable	A- / Rating Watch Negative	Senior Unsecured, Covered Bonds, RMBS	GMTN, A\$MTN, RCB, Lanark, Gosforth
	Short-term	P-2	A-2	F2	Money Market (CD, CP)	-
Virgin Money Holdings	Long-term		Datings with draw		Successful consent solicitations to move bonds to	
(UK) PLC	Short-term		Ratings withdraw	M1	Virgin Money UK PLC	-
Virgin Money PLC	Long-term				Bonds transferred to Clydesdale Bank PLC as part	
Virgin Money i LC	Short-term	Ratings w	ithdrawn post Par	t VII transfer	of Part VII transfer	-

(1) Long-term bank deposit rating

Modest increase in structural hedge & NII benefit

Structural hedge used to minimise volatility on income related to low & non-interest bearing liabilities and equity

12 months ended	Sep-18				Sep-19			
£m	Average balance	Yield (1)	Gross Income ⁽²⁾	Net Income ⁽³⁾	Average balance	Yield (1)	Gross Income ⁽²⁾	Net Income ⁽³⁾
NIBs	10,069	1.1%	109	46	10,130	1.1%	107	23
Administered Deposits	6,004	0.7%	45	8	8,556	0.9%	77	6
Other	404	1.1%	5	2	425	0.8%	3	0
Equity	4,998	0.8%	40	9	4,915	0.8%	41	1
Total	21,476	0.9%	198	66	24,027	0.9%	228	30
	14% of NII							16% of NII

- Structural hedge average balance increased to £24bn YoY due to the alignment of the treatment of some Administered Rate Deposits within the Virgin Money heritage with the Group's policy
- Weighted average life of 2.5 years, in line with the expected life of liabilities of 5 years if balance remains stable, yield will eventually equal 5-year average of the 5-year swap rate
- Generated incremental net interest income of £30m over 3m LIBOR or £228m in total in 2019

⁽¹⁾ Yield: Gross income over Average Balance

⁽²⁾ Gross income: Average balance hedged over the period multiplied by the average yield on the fixed leg of the swap. Hedging may have been in the form of external swap execution or use of internal offsetting exposures, so the yield is a proxy derived from income that was allocated to the products based on swap rates at the time the hedging requirement arose.

⁽³⁾ Net income: The income generated by the hedge in excess of 3m LIBOR

Disclaimer

This document has been prepared by Virgin Money UK PLC (the "Company") and is the responsibility of the Company. It was prepared for the purpose of, and comprises the written materials used in and/ or discussed at, the presentation(s) given to stakeholders concerning the full year financial results of the Company and its subsidiaries (which together comprise the "Group") for the twelve months ending 30 September 2019. This document is a marketing communication and should not be regarded as a research recommendation.

The information in this document may include forward looking statements, which are based on assumptions, expectations, valuations, targets, estimates, forecasts and projections about future events. These can be identified by the use of words such as 'expects', 'aims', 'targets', 'seeks', 'anticipates', 'plans', 'intends', 'prospects' 'outlooks', 'projects', 'forecasts', 'believes', 'estimates', 'potential', 'possible', and similar words or phrases. These forward looking statements, as well as those included in any other material discussed at the presentation, are subject to risks, uncertainties and assumptions about the Group and its securities, investments and the environment in which it operates, including, among other things, the development of its business and strategy, any acquisitions, combinations, disposals or other corporate activity undertaken by the Group (including but not limited to the integration of the business of Virgin Money Holdings (UK) plc and its subsidiaries into the Group), trends in its operating industry, changes to customer behaviours and covenant, macroeconomic and/or geopolitical factors, changes to its board and/ or employee composition, exposures to terrorist activity, IT system failures, cyber-crime, fraud and pension scheme liabilities, changes to law and/or the policies and practices of the Bank of England, the FCA and/or other regulatory and governmental bodies, inflation, deflation, interest rates, exchange rates, changes in the liquidity, capital, funding and/ or asset position and/or credit ratings of the Group, future capital expenditures and acquisitions, the repercussions of the UK's referendum vote to leave the European Union (EU), the UK's exit from the EU (including any change to the UK's currency), Eurozone instability, and any referendum on Scottish independence.

In light of these risks, uncertainties and assumptions, the events in the forward looking statements may not occur. Forward looking statements involve inherent risks and uncertainties. Other events not taken into account may occur and may significantly affect the analysis of the forward looking statements. No member of the Group or their respective directors, officers, employees, agents, advisers or affiliates gives any assurance that any such projections or estimates will be realised or that actual returns or other results will not be materially lower than those set out in this document and/or discussed at the presentation. All forward looking statements should be viewed as hypothetical. No representation or warranty is made that any forward looking statement will come to pass. No member of the Group or their respective directors, officers, employees, agents, advisers or affiliates undertakes any obligation to update or revise any such forward looking statement following the publication of this document nor accepts any responsibility, liability or duty of care whatsoever for (whether in contract, tort or otherwise) or makes any representation or warranty, express or implied, as to the truth, fullness, fairness, merchantability, accuracy, sufficiency or completeness of, the information in this document or the materials used in and/ or discussed at, the presentation.

The information, statements and opinions contained in this document and the materials used in and/ or discussed at, the presentation, do not constitute or form part of, and should not be construed as, any public offer under any applicable legislation or an offer to sell or solicitation of any offer to buy any securities or financial instruments or any advice or recommendation with respect to such securities or other financial instruments.

The distribution of this document in certain jurisdictions may be restricted by law. Recipients are required by the Group to inform themselves about and to observe any such restrictions. No liability to any person is accepted in relation to the distribution or possession of this document in any jurisdiction. The information, statements and opinions contained in this document and the materials used in and/ or discussed at, the presentation are subject to change.

Certain figures contained in this document, including financial information, may have been subject to rounding adjustments and foreign exchange conversions. Accordingly, in certain instances, the sum or percentage change of the numbers contained in this document may not conform exactly to the total figure given.



Making you happier about money