VIRGIN M@NEY UK

Virgin Money UK PLC (Company)

LEI: 213800ZK9VGCYYR6O495

5 May 2021

Interim Financial Results 2021 – Investor Presentation

Virgin Money UK PLC will be hosting a presentation today at 08:30 BST (17:30 AEST) for analysts and investors covering the interim results for the six months ended 31 March 2021 – the meeting will be webcast live and the link is available at https://webcast.openbriefing.com/vmuk-interim21/

A copy of the presentation is available at <u>https://www.virginmoneyukplc.com/investor-relations/results-and-reporting/financial-results/</u> and is attached.

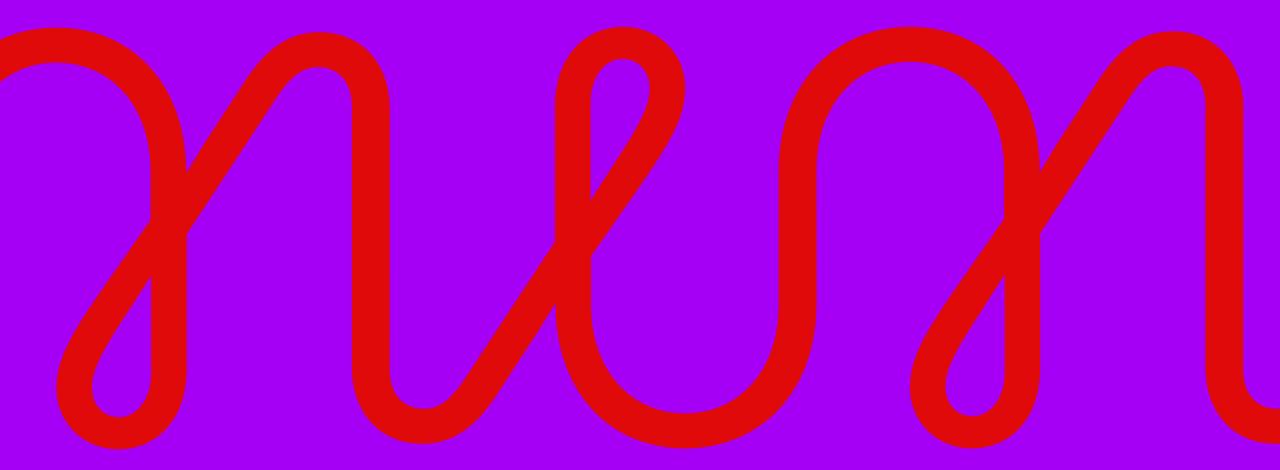
Announcement authorised for release by Lorna McMillan, Group Company Secretary.

For further information, please contact:

Investors and Analysts	
Richard Smith	07483 339 303
Interim Head of Investor Relations	Richard.smith@virginmoneyukplc.com
Company Secretary	
Lorna McMillan	07834 585 436
Group Company Secretary	lorna.mcmillan@virginmoneyukplc.com
Media Relations	
Press Office	0800 066 5998
	press.office@virginmoneyukplc.com

VIRGIN MEYUK

Interim Financial Results 2021



03	Accelerating Digital
10	Financial Results
23	Conclusion
	Q&A

Money on your mind?

Talk to one of our 300-strong Red Team, whether you bank with us or not.

Search Virgin Money Red Team



Accelerating Digital

DAVID DUFFY

Chief Executive Officer





Strong financial performance...



- NIM of 1.56% for H1 (1.60% for Q2), improved guidance for FY21
- Relationship deposits +12% HoH; cost of deposits down 20 bps
- Stable lending balances reflecting careful management through Covid-19
- H1 21 costs of £460m; expect further progress in H2
- Efficiency Underlying cost:income ratio of 62%
 - Expect FY21 costs of <£890m; phasing impacted by ongoing restrictions



- Asset quality remains resilient
- H1 21 impairment provision charge of £38m; 11bps cost of risk
- Maintaining strong provision coverage; total credit provisions of £721m

Balance sheet strength

VIRGIN MONEY UK

- Capital remains robust: CET1 ratio improved to 14.4%¹
- Significant CET1 management buffer of c.£1.3bn above regulatory minimum



Underlying ROTE 10.1%

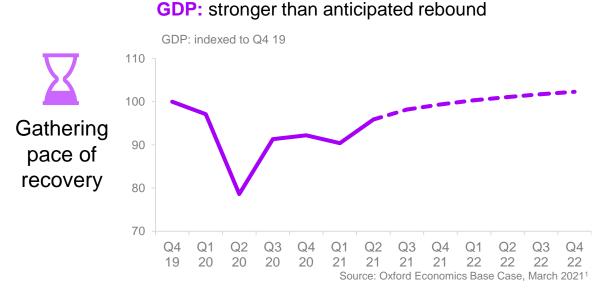
Underlying profit before tax £245m

Statutory profit before tax £72m

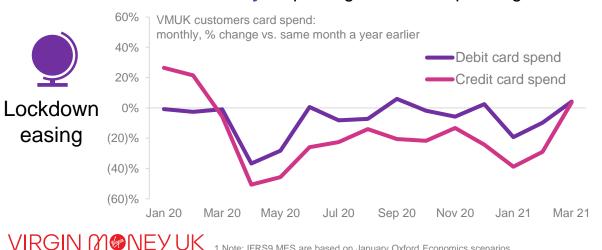
Robust CET1 ratio¹ 14 4%

...supported by an improving backdrop

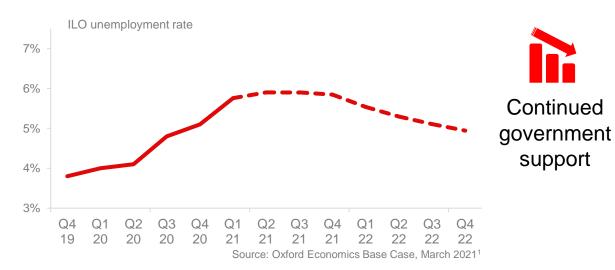




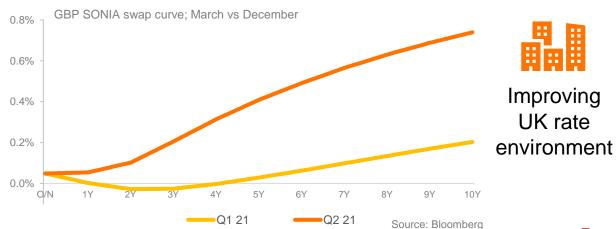
Card activity: improving consumer spending



Unemployment: lower than initially feared



Rates: significant yield curve steepening since December



1 Note: IFRS9 MES are based on January Oxford Economics scenarios

Digital acceleration will deliver further cost savings

QQ





Customer digital engagement

- Relationship management model
- Self-managed administrative processes
- Reduction in branch visits
- Reduction in cash usage



Support colleague remote working aspirations

- A "Life more Virgin" operating model
- Flexibility in property footprint
- Aligned leadership model

Expect to update further at FY21



- Customer expectations rising dramatically
- FinTech ecosystem potential
- Faster and cheaper process solutions
- Cloud based efficiency

VIRGIN MONEY UK

Laying the foundations for future customer growth

VIRGIN MONEY UK



		VM Brand	Digital sales	VM Propositions	Growth and partnerships
	PCA	✓ >95% VM branded new sales	✓ c.90% digital sales	 Brighter Money Bundles with Virgin company offers 	 >90% increase in monthly sales
	Credit Cards	 100% VM / VAA branded sales 	 100% digital sales 	 Up to 30% cashback; Buy now Pay later to follow 	 100k cashback users (2m+ potential)
Personal Professional Constitution Constitut	Personal Loans	 ✓ 100% VM branded sales 	✓ c.90% digital sales	 In-app eligibility checker for better decisions in minutes 	 More affluent customers applying post re-brand
	BCA	 100% VM branded new sales 	✓ c.60% digital sales	 Working Capital Health solution launches in H2 	 Building to 20 Fintech partners
	Mortgages	 Single salesforce serving all brokers 	 APIs integrated to 6,000 brokers 	 Home coach app; Green mortgages to launch 	 Significant additional lending opportunities

Building long term customer loyalty - more to come



Power of Virgin Red

Virgin Money Rewards



Switch to the M Plus Account and receive a mouth-watering 15,000 Virgin Points. What will you do with yours? Indulge in an overnight stay or treat yourself to a truffle-making experience at home? Terms apply.

Expanding our customer reach: offer of 15k Virgin Red Points to switch to a VM PCA – a core relationship product

- TODAY
 - **Significant Group opportunity:** 17m UK customer relationships¹, 100k+ Red users to date and plans to grow to 1m+; billions of points earned through Virgin Atlantic Flying Club
 - Virgin Red Earn and spend Virgin points: launched Feb 2021; 100+ rewards and growing; across Group and beyond

- Brighter Money Bundles: Virgin Wine / VMG charity donations, more to follow; c.80k new accounts in H1
- **Cashback:** Merchant funded rewards on Credit Cards, 100k registered customers since launch; extending to debit cards and Businesses
- **In-app rewards:** Exclusive products, discounts from Virgin companies, priority gig tickets, competitions

Long-term loyalty value

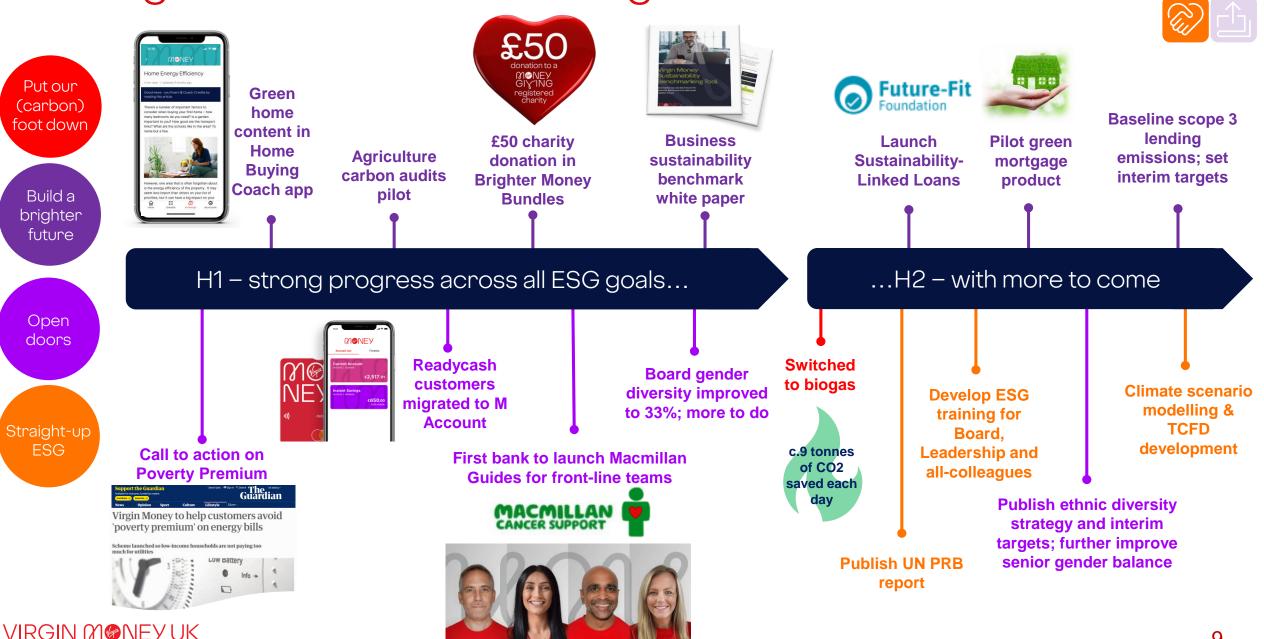


- Reduced acquisition costs: reduced reliance on aggregators, lower lead fees
- More valuable customer relationships: digital only, lower price sensitivity, increased product consideration across the Group to earn points

TOMORROW

- More opportunities to use points: potential to pay credit card and more with points
- Expand points earning potential: more products, transition to "pointsback" from cashback

Building momentum in delivering ESG ambitions



Financial Results

CLIFFORD ABRAHAMS

Chief Financial Officer



VIRGIN M@NEY UK

Our strategy delivers shareholder value over time



Our strategic pillars

 Super Straight-forward Efficiency
 Image: Colleagues

 Discipline & Sustainability
 Image: Colleagues

Deliver shareholder value

Demonstrating resilience through Covid-19... Focus for FY 21

- Defensive balance sheet
- Provision coverage stable at 100bps
- Strong CET1 at 14.4%; 13.9% ex-software
- Return to statutory profit (H1 21: £72m)
- Improved underlying RoTE (H1 21: 10.1%)
- Structural Hedge re-introduced
- Inaugural SST¹ participation this year

Balance sheet resilience

VIRGIN MONEY UK

¹ Solvency Stress Test

...continuing to transform the bank... Focus into FY 22

- Further progress to reduce costs; update at FY 21
- Finish Transformation agenda; control exceptional costs
- Reducing cost of funds
- Momentum on new propositions; digital foundations in place
- Dividend considerations

Double digit returns

...building an exciting, growth-led future Focus for FY 22 and beyond

- Leverage strong brand advocacy
- Fully leveraging digital potential
- Expand NIM
- Above market lending growth
- Improving returns
- Capital generation and return

Profitable growth

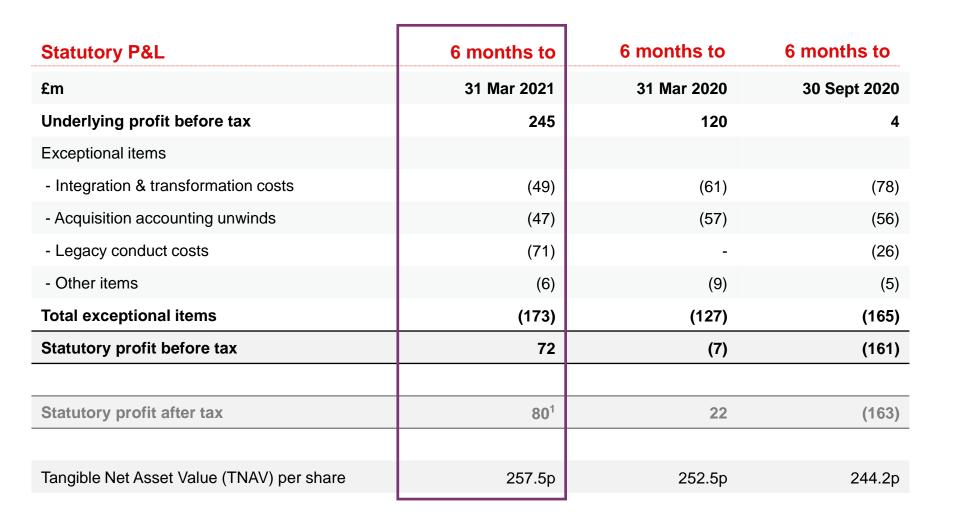


Stronger underlying PBT driven by reduced impairments

Underlying P&L	6 months to	6 months to	Change	6 months to	Change
£m	31 Mar 2021	31 Mar 2020	Vs H1 20	30 Sept 2020	Vs H2 20
Net interest income	677	702	(4)%	649	4%
Non-interest income	66	115	(43)%	76	(13)%
Total operating income	743	817	(9)%	725	2%
Total operating and administrative expenses	(460)	(465)	1%	(452)	(2)%
Operating profit before impairment losses	283	352	(20)%	273	4%
Impairment losses on credit exposures	(38)	(232)	84%	(269)	86%
Underlying profit before tax	245	120	104%	4	n.m
Net Interest Margin (NIM)	1.56%	1.62%	(6)bps	1.49%	7bps
Cost of risk	11bps	63bps	52bps	73bps	62bps
Underlying cost-to-income ratio	62%	57%	(5)%pts	62%	0%pts
Underlying Return on Tangible Equity (ROTE)	10.1%	4.6%	5.5%pts	(3.5)%pts	13.6%pts
Underlying Earnings Per Share (EPS)	12.6p	5.7p	6.9p	(4.3)p	16.9p
	12.00	0.7 p	0.50	(+. 0)p	10.50

VIRGIN MONEY UK

Return to statutory profit before tax



VIRGIN MONEY UK

1 £8m tax credit reflects that the current period tax charge was more than offset by a deferred tax credit for additional historical losses recognised in the period and the tax credit on AT1 distributions

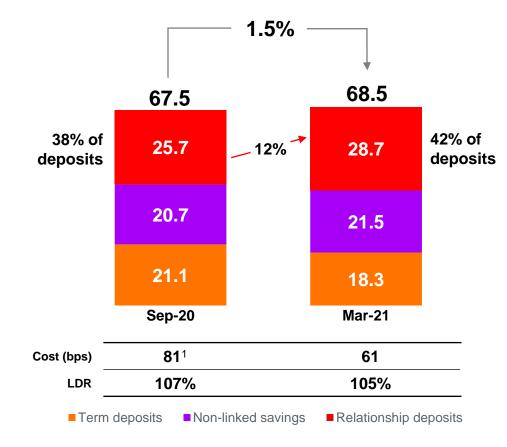


Improving deposit mix benefiting NIM



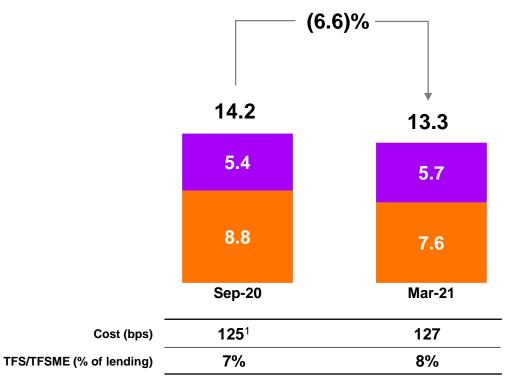
Growth in relationship balances, improved mix

Customer deposit balances £bn



Retain funding flexibility and managing wholesale mix

Wholesale funding balances £bn

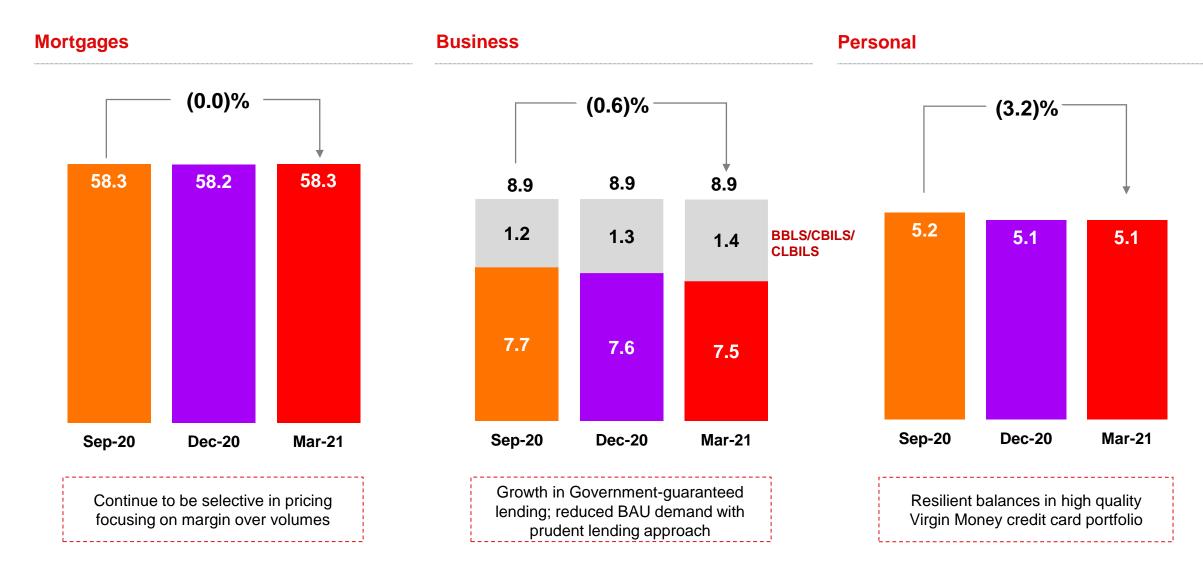


Debt securities TFS/TFSME

VIRGIN MONEY UK ¹ cost in H2 20

Lending balances stable, reflecting COVID-19 impacts





VIRGIN MONEY UK

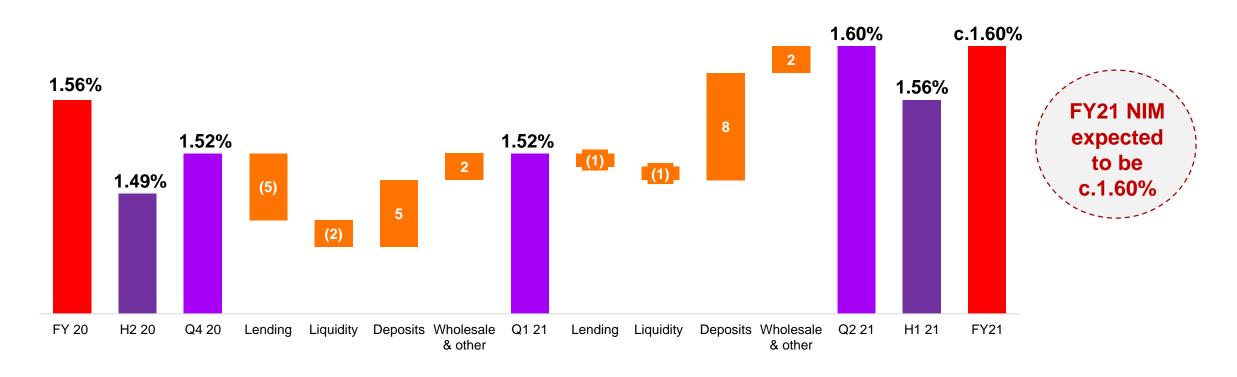


H121 NIM expansion; expect FY21 NIM of c.1.60%

Q2 21 margin expansion as deposit repricing impact feeds through

NIM evolution

(bps)



Re-established our structural hedge



Yield curve has materially steepened



Yield curve: Q320 (unwind) vs. Q121 vs. Q221 (restart)¹

Proforma 1yr rate sensitivity to parallel shift, now re-hedged:

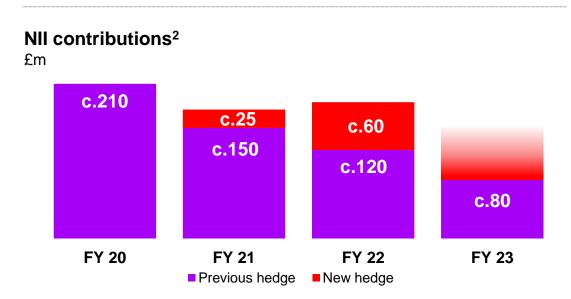


- · Improved yield curve benefit locked in
- Rate sensitivity is positively geared to the rising rate environment with updated pass through assumptions

VIRGIN MONEY UK

¹ VMUK Financial Year basis

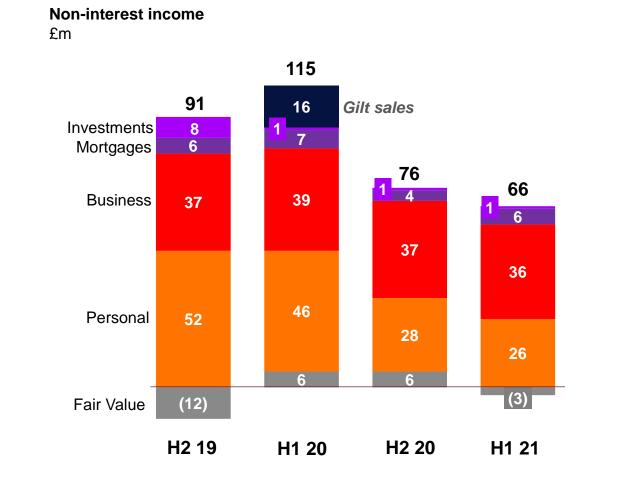
NII impact of restarted hedging programme



Updated hedge structure

- No impact on existing profile of previous exited 3Q20 hedge
- Updated hedge capacity £25.9bn; now >95% re-invested
- WAL: 2.5yrs using mix of tenors; average yield c.30bps
- Rolling programme 1/60th each month onto new 5yrs swaps

H1 non-interest income reflects lower activity



VIRGIN MONEY UK

Subdued non-interest income with lower Personal fees...

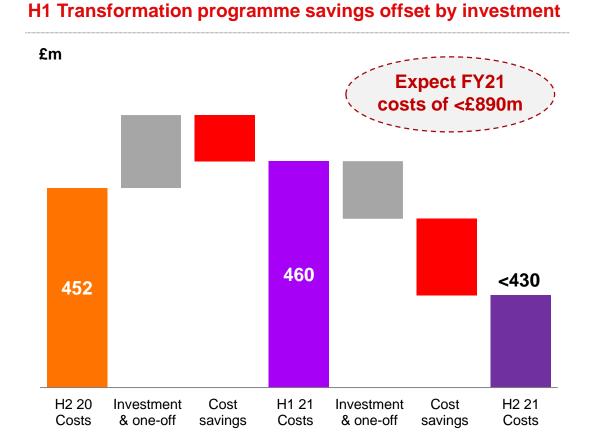
...expect to see a limited pick-up depending on economy

- Lower personal income driven by structural impact of 'high cost of credit review' and lower activity based card transaction fees
- Business fees broadly stable, with lower activity offset by higher debit cards income
- Improved Mortgage income vs. H2 20 driven by higher new lending activity
- Expect non-interest income to remain linked to activity levels and the broader economic backdrop

Longer-term opportunities

- ASI JV / Wealth opportunity
- Interchange fee growth from higher card usage
- Build out of Business fee-earning services

Pace of cost reduction building through 2021



Improved exit rate into H2 with stronger reduction expected

- H1 cost savings offset by one-offs, increased systems investment and depreciation to support ongoing cost reduction into H2
- H2 outlook underpinned by continued Transformation programme savings, lower investment and non-repeat of one-offs
- Re-phasing of cost reduction through COVID-19 restrictions means higher guidance of <£890m for FY21; strong exit run rate into FY22
- FY21 Transformation costs expected to be c.£100m (of which H1: £49m)
- Further update on digital opportunities and costs alongside FY21

Stable asset quality and provision coverage



Stage 2 reduction; Stage 3 proportion unchanged

Gross loans and advances

£bn

1.0 0.9 Stage 3 Stage 3 1% 1% Stage 2 11.7 Stage 2 12.6 16% 17% 60.1 59.0 Dec-20 Mar-21 ■ Stage 1 ■ Stage 2 ■ Stage 3

- Mortgages & Business drove c.£1bn of stage 2 reduction
- Business stage 2 declined to 40% (FY20: 44%) as a result of improved economic forecasts
- Mortgages stage 2 also reflects improved forecasts
- Overall stage 3 remained stable at 1%

VIRGIN M@NEYUK

Provision coverage maintained

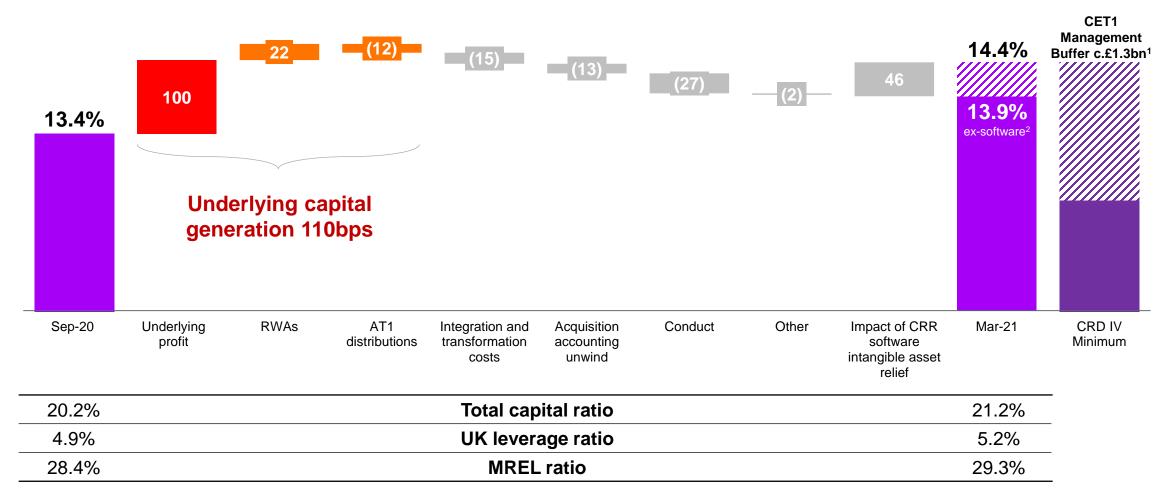
	Dec-20 Coverage Ratio	Mar-21 Gross Loans	Mar- 21 ECL	Mar-21 Coverage Ratio	H121 Cost of Risk
Mortgages	20bps	£58.6bn	£132m	23bps	0bps
Personal	603bps	£5.4bn	£293m	603bps	107bps
o/w cards	548bps	£4.3bn	£219m	550bps	128bps
o/w loans & overdrafts	841bps	£1.1bn	£74m	839bps	9bps
Business	394bps ¹	£8.7bn	£296m	398bps ¹	26bps
Total	99bps	£72.8bn	£721m	100bps	11bps

- Refreshed economics reflect improvement in the outlook
- PMAs reflecting economic uncertainty
- · Low cost of risk in H1 as no credit deterioration

Improved capital generation

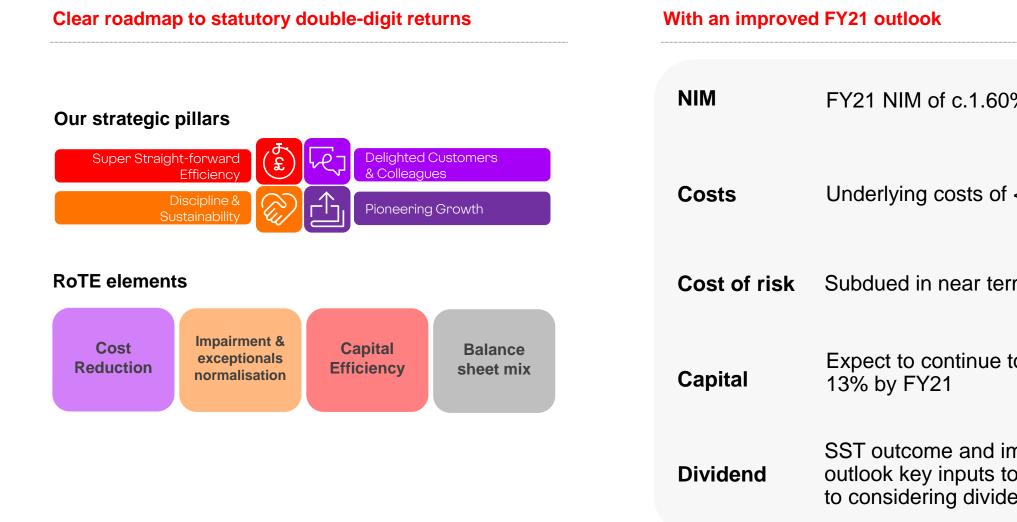


CET1 ratio evolution (bps)



FY guidance improved; medium term outlook unchanged





NIM	FY21 NIM of c.1.60%
Costs	Underlying costs of <£890m
Cost of risk	Subdued in near term through FY21
Capital	Expect to continue to exceed 13% by FY21
Dividend	SST outcome and impairment outlook key inputs to our approach to considering dividends

Conclusion

DAVID DUFFY

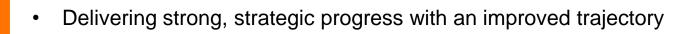
Chief Executive Officer





Building momentum on strategic delivery





• Accelerating our digital ambition to drive greater efficiency

- Enhancing customer experience and delivering new ways of working
- Leveraging digital capability, the brand and building loyalty to deliver sustainable growth

Developing significant momentum on our journey to disrupting the status quo and delivering double-digit returns

VIRGIN MONEY UK

Discipline &

Super

Efficiency

Delighted Customers

& Colleagues

Pioneering

Growth

Sustainability

Straightforward

£



VIRGIN M@NEY UK

DAVID DUFFY Chief Executive Officer

CLIFFORD ABRAHAMS

Chief Financial Officer



Investor Relations Contacts

Richard Smith

Head of Investor Relations

m: +44 7483 399 303

e: richard.smith@virginmoneyukplc.com

Amil Nathwani

Senior Manager, Investor Relations

m: +44 7702 100 398

e: amil.nathwani@virginmoneyukplc.com

Martin Pollard

Investor Relations Manager

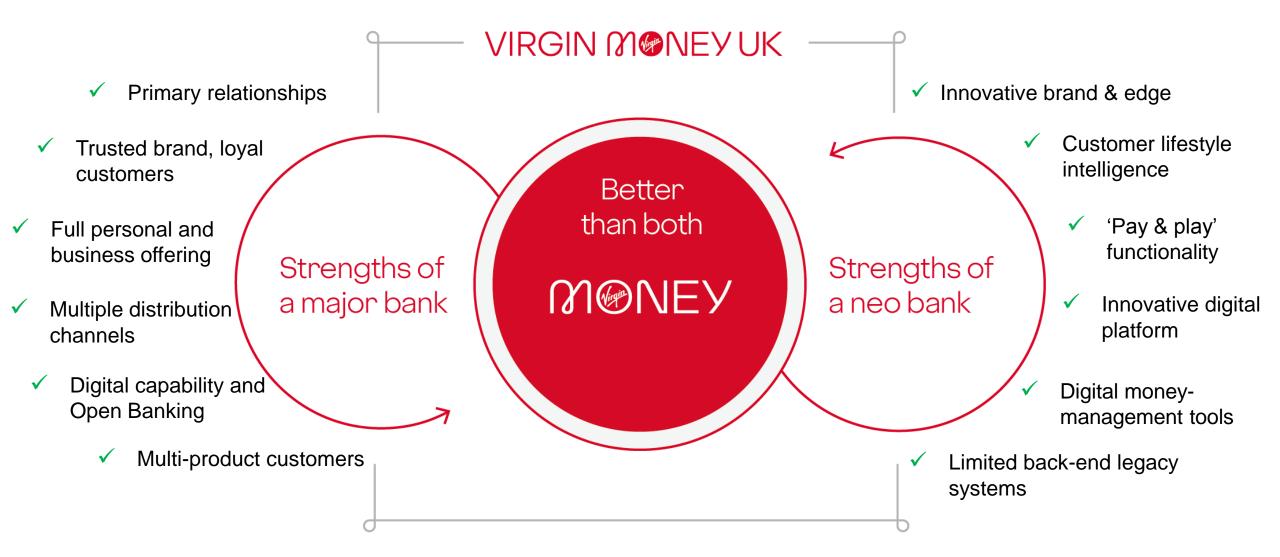
m: +44 7894 814 195

e: martin.pollard@virginmoneyukplc.com

Appendix



We are delivering the disruptive force in banking



ESG framework: supporting the recovery in the right way



Goals	Principles	H1 achievements	H2 focus	2030 aspirations
Put our carbon) pot down	Reduce the negative impacts of our operations, suppliers and partners on society and the environment	 14% reduction in operational emissions, 7,074t CO2e to 6,051t CO2e on a location basis (scope 1 & 2)* 496t CO2e operational emissions on a market basis as all electricity is green (scope 2)* GHG intensity ratio reduced to 1.50 (from 1.70)* 	 Switched to biogas on 1 April Embed sustainability in future colleague working model design Top 100 suppliers (based on spend) identified to issue CDP questionnaire Establish 2030 net zero roadmap 	Net zero operational and supplier carbon emissions
Build a righter Future	Deliver products and services that help our customers make a positive impact on society and the environment	 Charity donations through VMG in Brighter Money Bundles campaign; £180k raised for good causes to date White Paper on business sustainability benchmark Over 1,000 customers engaged in green home content Agricultural carbon audits piloted 	 Launch Sustainability-Linked Loans in commercial banking for businesses of all sizes (no arrangement fee) Pilot green mortgage product Baseline carbon emissions in mortgage and business lending; set interim targets 	At least 50% reduction in our carbon emissions across everything we finance
Open oors	Work with customers, colleagues & communities to encourage sustainable practices & economic activity that creates shared prosperity	 c.21k customers identified at risk of paying an energy Poverty Premium External engagement and collaboration underway on Poverty Premium First bank to pilot Macmillan Guides in front-line teams £39.3m raised for good causes through VMG 	 Partner with Fair By Design and GOFCoE to develop a national measure for Poverty Premiums Develop solutions for energy Poverty Premiums and commence contact with customers Publish ethnic diversity strategy and interim targets; further improve senior gender balance 	No VM customers pay a Poverty Premium Fully diverse top-quartile o the organisation Help 20k charities raise £2bn
aight-up ESG	Align our strategic goals to ESG and embed them in all areas of the business with robust targets, tracking and disclosures	 ESG scorecard included in 2020 LTIP Climate scenario modelling started First UN PRB report published in April Board engaged in 2 ESG deep dives 	 Develop and roll out ESG training for Board, Leadership and all colleagues Develop approach to ESG role-based training Continue the development of TCFD disclosures New business case template including ESG used for investment planning cycle 	Variable remuneration linked to ESG progress

Delivering innovative propositions to disrupt the status quo





Ongoing customer support due to COVID-19

Updated IFRS9 scenarios & weightings; Prudent overlays applied

Conservative economic scenarios

VIRGIN M@NEY UK

Scenario	Measure ¹	2021	2022	2023	2024
	GDP	8.7%	6.7%	2.1%	1.9%
Upside	Unemployment	4.7%	4.1%	3.8%	3.6%
20%	HPI growth	4.3%	0.4%	3.5%	4.4%
	GDP	0.6%	6.6%	2.5%	2.0%
Base	Unemployment	7.7%	7.2%	6.7%	6.2%
50%	HPI growth	0.7%	(3.9)%	(0.6)%	3.1%
	GDP	(4.3)%	6.7%	2.7%	2.2%
Downside	Unemployment	9.1%	8.1%	7.4%	6.9%
30%	HPI growth	(3.7)%	(10.3)%	(6.0)%	2.2%
	GDP	0.7%	6.7%	2.5%	2.0%
Weighted average	Unemployment	7.5%	6.9%	6.3%	5.9%
	HPI growth	0.1%	(4.9)%	(1.4)%	3.1%

Prudently applied post-model adjustments

	Sep-20 ECL	o/w PMAs	Mar-21 ECL	o/w PMA	Change in PMAs
Mortgages	£131m	£75m	£132m	£97m	£22m
Personal	£301m	£111m	£293m	£67m	£(44)m
Business	£303m	-	£296m	£58m	£58m
Total	£735m	£186m	£721m	£222m	£36m

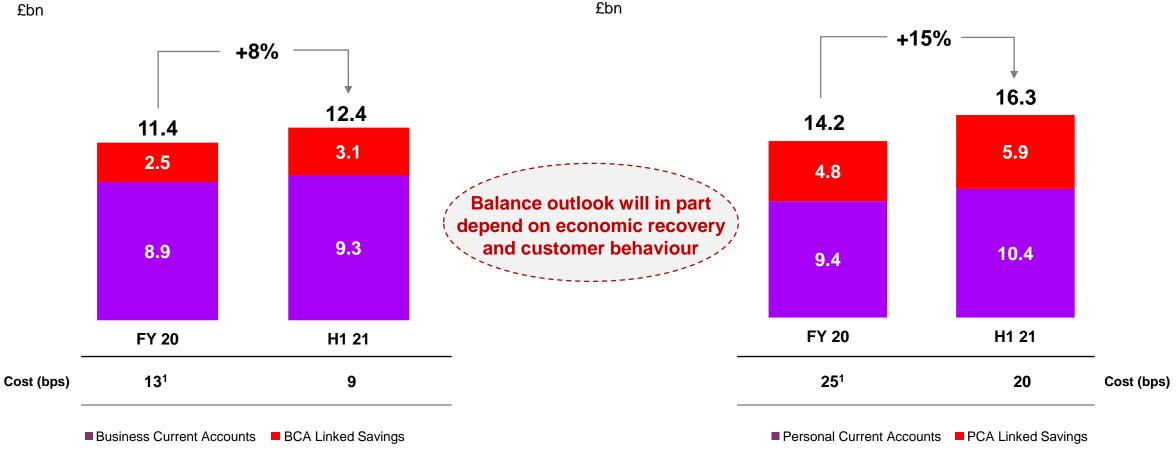
- Remain prudently positioned ahead of removal of Government support schemes
- Maintained conservative coverage levels via additional PMAs offsetting reduced modelled ECL

Relationship deposits – H121



Relationship deposit balances £bn

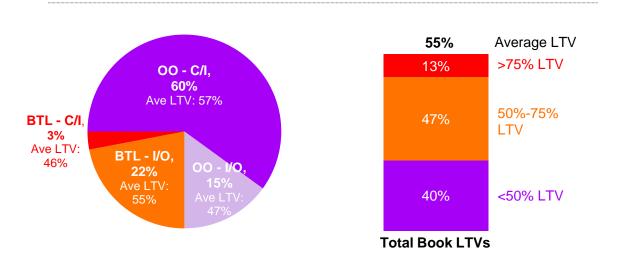
Strong PCA and linked savings balance growth under lockdown



Relationship deposit balances

VIRGIN MONEY UK

Mortgages: resilient asset quality to date



Low LTV mortgage book weighted towards owner-occupied

A prime book, originated under the highest standards

- Consistent, post-MMR prudent underwriting; no sub-prime/self-cert
- Arrears lower than industry $(0.4\% \text{ vs } 0.9^{1}\%)$

Owner-occupied (75%)

- Average LTV is 56%; <0.5% is >90% LTV
- Average LTI c.3.4x

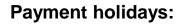
Buy-to-let (25%)

- Average LTV is 54%; max LTV of 80% for new lending
- Conservative rental and borrower income requirements

VIRGIN MONEY UK ¹ 3m+ arrears: Source: UK Finance, as at Feb-21

Balances Of matured payment holidays 12.3 £bn % Returned to payment 94% Further 0.4 treatment/ arrears 6% Total granted Total active

Payment holiday customers have largely returned to payment



% of

portfolio

Average LTV of active payment holiday customers is 60% vs 55% for overall portfolio

1%

- Only 6% of customers maturing from payment holiday are currently in arrears or require further treatment; average LTV of 56% for those in arrears/further treatment
- Significantly higher coverage for those in arrears/further treatment

Mortgage Lending – H121

Mortgage lending location¹



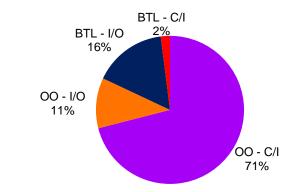
Loan-to-value of mortgage lending

- 55% average LTV of stock mortgage portfolio
- 69% average LTV of gross new lending

Gross new mortgage lending by LTV banding

Repayment and borrower profile

Gross new mortgage lending



New mortgage flows

		Q3 20	Q4 20	Q1 21	Q2 21 ²
	Approvals	£0.9bn	£2.7bn	£3.0bn	£3.1bn
	Gross Lending	£1.3bn	£1.7bn	£2.4bn	£2.7bn
	Market share	3.1%	2.9%	3.3%	3.3%
	% of GL from brokers	87%	87%	84%	85%
	Redemptions	£(1.9)bn	£(2.3)bn	£(2.5)bn	£(2.6)bn
	Net growth	£(0.6)bn	£(0.6)bn	£(0.1)bn	£0.1bn
	Market share of stock	4.0%	3.9%	3.9%	3.9%

VIRGIN MONEY UK

1 Excludes loans where data is not currently available due to front book data matching still to be completed and historic data capture requirements. Other includes Wales, Northern Ireland, Channel Islands and those new accounts where the region might be unknown until collateral matching has occurred.

34

Business: key sectors performing in line with expectations

c.£7.5bn BAU book 76% in least and lower-impacted sectors

BAU

	Least exposed £3.4bn 45%	 Agriculture, Food & Drink: Resilient performance; strong collateral Healthcare & social housing: Some operational issues but resilient revenues and performance to date Utilities (incl. renewables): Stable, strong PDs 	 Brexit: Medium-term issues farm/food exporters continu COVID-19: Resumption of it
	Lower- impacted £2.3bn 31%	 Wholesalers, Professional practices: Moved from least exposed at FY20 due to higher Government-scheme lending requests Specialist hotels: Professional equity backed, prime-location Other: Diverse includes cost-flexible manufacturers & Transport 	 Hotels: Long-term change business/leisure could affect Wholesale trade in goods downstream risk of custome
BAU	More exposed £1.1bn 15%	 Business services: Higher levels of Government scheme lending; good access to borrowing & private equity Legacy property (historic CRE): Remain smaller & well- collateralised; continued low arrears; only 3% of total portfolio 	 Pace of recovery: Speed of also aligning returning emp Real-estate market: Extended
	Higher impacted £0.7bn 9%	 Retail: Substantial Government support being provided; exposed to further lockdowns Legacy hospitality & Entertainment: Operationally challenged, but significant government support at present 	 Lockdown exit: sectors relactivity levels and whether to restrictions remaining in place
VIR	Govt. scheme lending £1.4bn	 BBLS: £0.97bn lent; 2/3rds to previously deposit-only customers CBILS/CLBILS: £0.45bn c.80% to existing lending customers As would expect, sector skew is to more exposed / higher impacted 	 Debt management/PAYG¹ uncertain amount. Also like rates and scale of debt man Liabilities impact: c.75% of as businesses potentially be

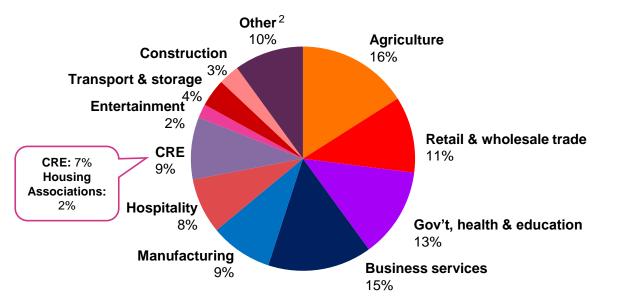
Key drivers of uncertainty

- s from changes to subsidy regime with uing to see headwinds
- inspections and normalisation in Healthcare
- of customer mix, domestic/overseas, ct sector. Valuations and collateral still strong
- & services: Availability of working capital, ers failing to make payments
- of recovery in business activity is key; bloyee costs with pick-up in sales activity
- it of structural changes impacting market
- main exposed to speed of recovery in there are local lockdowns or sub-sector ce
- PAYG will extend BBLS book maturity, by elv to give first indication of default/fraud nagement challenge.
- of loans remain on deposit, but may unwind egin to use liquidity

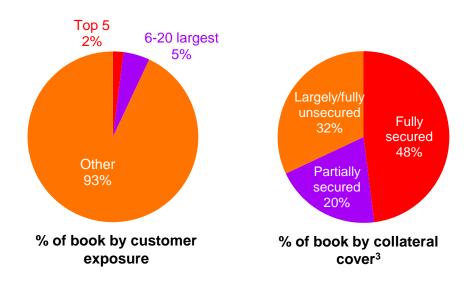
1 Pay as You Grow

Business Lending – H1 21

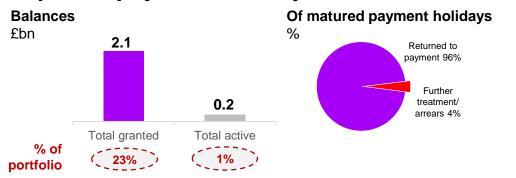
Business lending portfolio by industry sector¹



Business lending portfolio



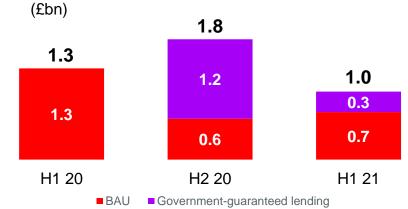
Capital repayment holidays



VIRGIN MONEY UI

Sector allocations per ONS Standard Industrial Classification (SIC) codes
 Other includes Utilities, Post & Telecommunications, Personal Services, Finance and other unassigned businesses
 Excludes the HM Government backed Portfolio
 Total funds advanced to customers from agreed lending facilities during the period

Business banking drawdowns⁴



Credit Cards: asset quality & origination discipline maintained

High quality cards book (£4bn): well positioned for uncertainty

- c.2m customers; c.95% of balances originated through VM brand
- Upper-end of mass market customers; no credit impaired or CCJs; c.85% originated post-2015 with prudent underwriting
- Arrears at 1.2% vs industry¹ of 1.9%; BT arrears of 1.1%; non-BT arrears of 1.4%
- Balance transfers now c.70% of cards portfolio; c.17% balances maturing from promo periods in next 6 months
- Low risk appetite reflected through higher customer acquisition cutoffs; higher indebted/lower affluence declined; affordability tested for stressed income on fully drawn line at 33.9% APR

VM ²	
42	
£41k	
71%	Industry
9%	average
23%	28%
3.7%	5.9%
	42 £41k 71% 9% 23%

VIRGIN MONEY UK

¹ Arrears defined as 2+ cycles past due; Industry data Verisk Financial | Argus to Feb-21 ² Customers originated through VM brand since 2015; persistent debt reflects VMUK portfolio ³ Sources: TUC and Verisk Financial | Argus

Strengthened originations; defensive high-quality BT-led book

High quality origination: via prudent underwriting standards

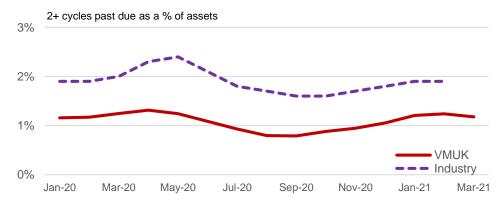
% accounts in higher quality segments (with <2.5% expected unit loss rate) by acquisition year

Virgin Money brand Industry



Source: Industry data Verisk Financial | Argus. Jan-Dec 20; Industry comparators covering c.90-95% of the UK cards market and verified vs. UK Finance published figures

Leading to lower delinquency: arrears well below industry



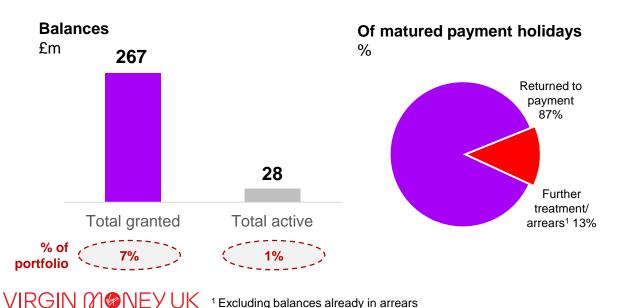
Personal: resilient quality supported by payment holidays

Cards: Post payment holiday performance is as expected

- Continue to identify and provide proactive support to impacted customers
- Lower proportion of payment holiday requests from balance
 transfer customers relative to the overall book

Payment holidays:

• Payment holiday coverage at c.22% vs 5.5% overall book

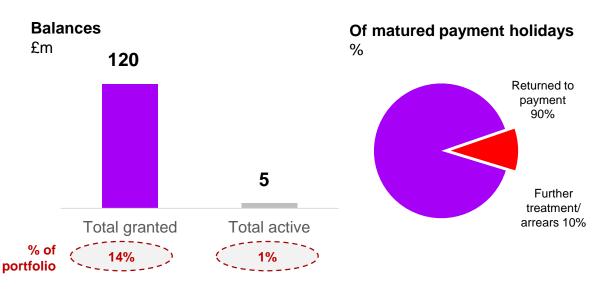


Personal Loans: Encouraging early payment holiday exit levels

- Maintained prudent criteria, with limited appetite for potentially lower resilience segments i.e. self-employed, higher indebtedness
- Strong customer profiles (85% homeowners, low self employed, higher average income levels)
- Loan and overdraft arrears at 0.7% >90 DPD (FY20: 0.5%)

Payment holidays:

• Payment holiday coverage at c.20% vs 8.4% overall book²



Balance sheet

£m

	at Mar 2021	at Sep 2020
Mortgages	58,270	58,290
Business	8,891	8,948
Personal	5,050	5,219
Total customer loans	72,211	72,457
Other financial assets	15,884	15,608
Other non-financial assets	2,044	2,194
Total assets	90,139	90,259
Customer deposits	68,538	67,511
Wholesale funding (excl. TFS / TFSME)	7,631	8,819
TFS / TFSME	5,658	5,408
Other liabilities	3,232	3,589
Total liabilities	85,059	85,327
Equity and reserves	5,080	4,932
Liabilities and equity	90,139	90,259

VIRGIN MONEY UK

Risk weighted assets

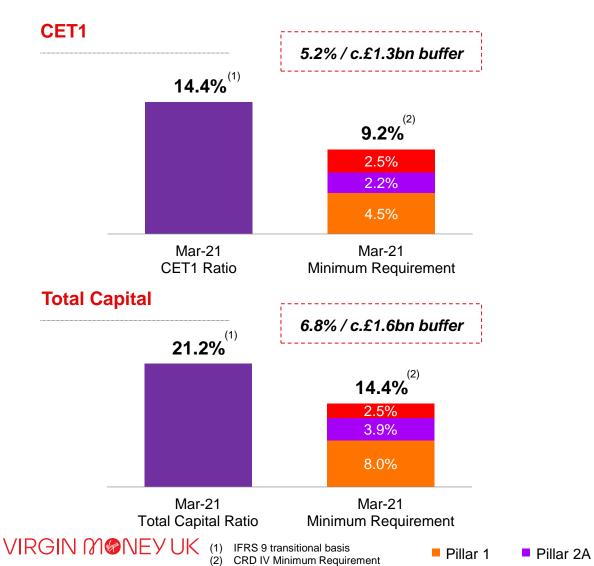
£m

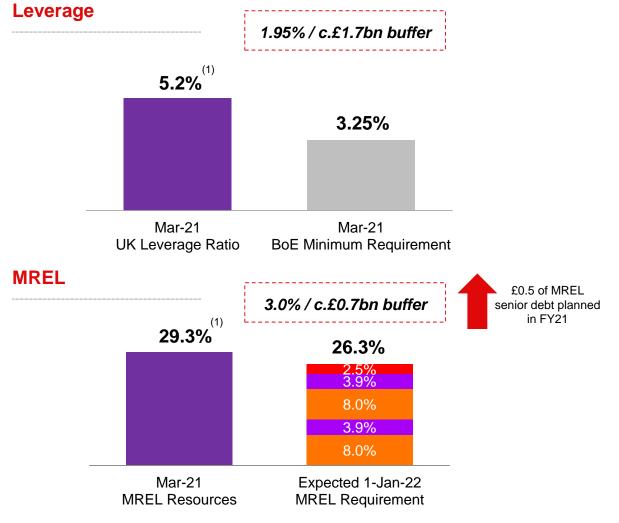
	at Mar 2021	at Sep 2020
Mortgages	9,627	9,484
Business	6,436	6,716
Personal	4,018	4,151
Other	1,210	1,137
Total credit risk	21,291	21,488
Credit valuation adjustment	139	175
Operational risk	2,557	2,557
Counterparty risk	165	179
Total RWAs	24,152	24,399
Total loans	72,211	72,457
Credit RWAs / total loans	29%	30%
Total RWAs / assets	27%	27%

Fixed income investor appendix

Strong capital with significant buffers above regulatory minimums

Capital Conservation Buffer





Well established capital stack

Total capital ratio 21.2%⁽¹⁾ Tier 2 3.0% Optimal Tier 2 3.0%⁽³⁾ (£0.7bn) AT1 Headroom 1.6% AT1 3.8% (£0.9bn) Optimal AT1 2.2%⁽³⁾ 14.4% Minimum Requirement⁽²⁾ CET1 Headroom 5.2% CET1 14.4% (£3.5bn) CET1 Minimum Requirement 9.2% Mar-21 Mar-21 **Total Capital Resources Minimum Requirement**

Aim to manage capital structure in an efficient manner

- Excess capital of 6.8% largely due to excess CET1
- No FX exposure in the capital structure, providing stability during periods of market volatility
- On both AT1 and T2 needs, we look to regulatory optimum levels as a minimum and then judge a prudent headroom over and above that takes into account potential RWA volatility. Over time we look to manage that headroom in an efficient manner without changing overall loss absorbing capacity
- VMUK has Available Distributable Items ("ADIs") of £790m; representing 10 times its 2021 AT1 coupon payments of £79m



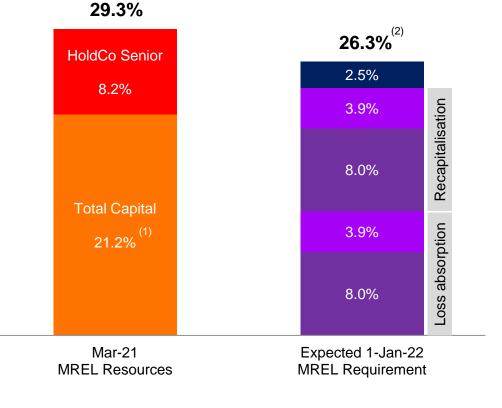
Capital stack breakdown

IFRS 9 transitional basis

The Group is required to meet its Pillar 1 and Pillar 2A capital requirements with at least 56.25% CET1 capital, no more than 43.75% AT1 capital and no more than 25% Tier 2 capital. From an optimal perspective, the Group would therefore meet its Pillar 1 and Pillar 2A requirements with 56.25% CET1, 18.75% of AT1 and 25.00% Tier 2. "Optimal AT1" is therefore defined as (Pillar 1+Pillar 2A)*18.75% and "Optimal Tier 2" is defined as (Pillar 1+Pillar 2A)*25.00%.

Well positioned for end-state MREL requirements

MREL in excess of expected end-state requirement



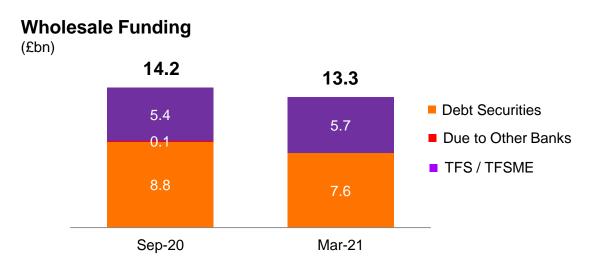
Pillar 1 Total Capital Requirement
 Capital Conservation Buffer
 Pillar 2A Total Capital Requirement

FY21 issuance focused on building prudent management buffer

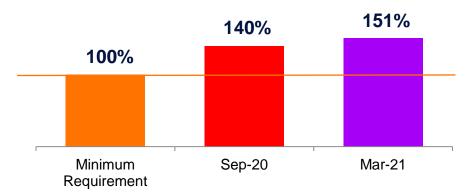
- In Jan-21, the Bank of England published the Group's interim and end-state MREL requirement
- Pillar 2A Total Capital requirement reduced to 3.9% in H121 and is now set in nominal terms, providing stability should RWAs increase during periods of stress
- MREL ratio of 29.3% comfortably exceeds both interim and end-state MREL requirement
- Future MREL issuance is focused on building a prudent management buffer to regulatory requirements
 - Planned issuance of £0.5bn of MREL-eligible senior unsecured debt in FY21

Strong funding & liquidity position

Significant excess liquidity...



Liquidity Coverage Ratio



...modest 2021 Wholesale Funding requirement

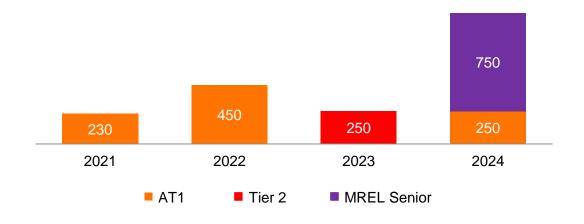
- LCR of 151% well above regulatory requirement of 100%, equivalent to a surplus of c.£3.9bn
- No reliance on short-term Wholesale Funding
- £1.5bn of TFS repaid in H121, £2.6 billion outstanding; initial TFSME allowance of £7.2bn, £3.1bn drawn as at H121
- Access to TFSME and deposit inflows leaves modest 2021 funding need

FY21 Issuance Plan



Potential to reprice wholesale funding liabilities

Upcoming unsecured redemptions (2021-2024)⁽¹⁾



	Security	First Call Date	Issue Coupon / Spread	Current Yield / Spread ⁽²⁾	Differential (bps)
	£230m AT1	10/11/2021	8.750%		
AT1	£450m AT1	08/12/2022	8.000%	3.492% ⁽³⁾	(502)
	£250m AT1	08/06/2024	9.250%	3.492%(3)	(503)
		WA Coupon	8.522%		
T2	£250m Tier 2	14/12/2023	7.875%	2.165% ⁽³⁾	(571)
Ш	£300m Senior	22/06/2024	G+250 bps	G+161 bps	(89)
MR	€500m Senior	24/06/2024	MS+325 bps	MS+97 bps	(228)

Present an opportunity to reduce cost of Wholesale Funding

- £930m of AT1, £250m of Tier 2 and c.£750m equiv of MREL senior approaching first call date over 2021-2024
- Future call decisions will be assessed on a broad economic basis, balancing factors including the relative funding cost, current and future regulatory capital and MREL value, rating agency treatment and wider wholesale funding needs - subject to PRA approval
- As of today, market pricing for VMUK has improved across AT1, Tier 2 and MREL Senior since issue, with current secondary market trading levels materially tighter
- This presents an opportunity to reduce the cost of the Group's wholesale funding over time

VIRGIN MONEY UK

Credit & ESG Ratings

			Virgin Money UK PLC	Clydesdale Bank PLC	Commentary
	Moody's Long-term Stable St Short-term P-3 F Long-term Negative Neg		Baa1 ⁽¹⁾ Stable	No impact following the UK sovereign downgrade in October 2020, as the Group's ratings do not include any government support uplift.	
		P-2	Relaunched its Request For Comment on proposed changes to its Bank Rating Methodology in April 2021.		
DIT		Long-term		A- Negative	Negative outlooks on most UK banks, citing the potential earnings, asset quality and capitalisation pressures arising as a result of the Covid-19 pandemic.
CRE		Short-term	A-3	A-2	On 22 January 2021, S&P upgraded the long-term rating of Clydesdale Bank PLC by one notch to A-, reflecting the Group's improved additional loss-absorbing capacity following Virgin Money UK PLC's MREL issuance.
	Fitch	Long-term Short-term	BBB+ Negative F2	A- Negative F2	Negative outlooks on most UK banks, citing the deep near-term damage to the UK economy and significant weakening in the UK's public finances caused by the Covid-19 outbreak, in addition to lingering Brexit uncertainty
ő	Sustainalytics		27	7.5	Last update: 21 May 2020; 3.3 point improvement versus previous score
ESG	MSCI		BE	3B	Last update: 23 March 2021; upgraded 1 notch in 2020 from previous score

Virgin Money Fixed Income Investment Proposition

Key points

- Defensive lending portfolio, 81% UK secured mortgages
- No material deterioration in asset quality to date across portfolios
- Conservative economic scenarios and weightings
- Strong capital base, well positioned for end-state MREL requirements, high levels of liquidity
- Significant progress on ESG journey, ESG ratings improving
- Currently trade wide of Peers in debt markets, although differential reducing

Asset	Quality	Capital & Leverage ⁽¹⁾		
11bps Cost of Risk	£721m Total Credit Provisions	14.4% CET1 Ratio	21.2% Total Capital Ratio	
100 Coveraç	bps ge Ratio	29.3% MREL Ratio	5.2% UK Leverage Ratio	
		Sustainable Impact		
Liquidity a	& Funding	Sustainab	le Impact	
Liquidity &	& Funding 105% Loan to Deposit Ratio	Sustainab BBB MSCI	ole Impact 27.5 Sustainalytics	

Disclaimer

This document has been prepared by Virgin Money UK PLC (the "Company") and is the responsibility of the Company. It was prepared for the purpose of, and comprises the written materials used in and/ or discussed at, the presentation(s) given to stakeholders concerning the full year financial results of the Company and its subsidiaries (which together comprise the "Group") for the six months ending 31 March 2021. This document is a marketing communication and should not be regarded as a research recommendation.

The information in this document may include forward looking statements, which are based on assumptions, expectations, valuations, targets, estimates, forecasts and projections about future events. These can be identified by the use of words such as 'expects', 'aims', 'targets', 'seeks', 'anticipates', 'plans', 'intends', 'prospects' 'outlooks', 'projects', 'forecasts', 'believes', 'estimates', 'potential', 'possible', and similar words or phrases. These forward looking statements, as well as those included in any other material discussed at the presentation, are subject to risks, uncertainties and assumptions about the Group and its securities, investments and the environment in which it operates, including, among other things, the development of its business and strategy, any acquisitions, combinations, disposals or other corporate activity undertaken by the Group (including but not limited to the integration of the business of Virgin Money Holdings (UK) plc and its subsidiaries into the Group), trends in its operating industry, changes to customer behaviours and covenant, macroeconomic and/or geopolitical factors, the repercussions of the outbreak of coronaviruses (including but not limited to the COVID-19 outbreak), changes to its board and/ or employee composition, exposures to terrorist activity, IT system failures, cyber-crime, fraud and pension scheme liabilities, changes to law and/or the policies and practices of the Bank of England, the FCA and/or other regulatory and governmental bodies, inflation, interest rates, exchange rates, changes in the liquidity, capital, funding and/ or asset position and/or credit ratings of the Group, future capital expenditures and acquisitions, the repercussions of the UK's exit from the EU (including any change to the UK's currency and the terms of any trade agreements (or lack thereof) between the UK and the EU), Eurozone instability, and any referendum on Scottish independence.

In light of these risks, uncertainties and assumptions, the events in the forward looking statements may not occur. Forward looking statements involve inherent risks and uncertainties. Other events not taken into account may occur and may significantly affect the analysis of the forward looking statements. No member of the Group or their respective directors, officers, employees, agents, advisers or affiliates gives any assurance that any such projections or estimates will be realised or that actual returns or other results will not be materially lower than those set out in this document and/or discussed at the presentation. All forward looking statements should be viewed as hypothetical. No representation or warranty is made that any forward looking statement will come to pass. No member of the Group or their respective directors, officers, employees, agents, advisers or affiliates undertakes any obligation to update or revise any such forward looking statement following the publication of this document nor accepts any responsibility, liability or duty of care whatsoever for (whether in contract, tort or otherwise) or makes any representation or warranty, express or implied, as to the truth, fullness, fairness, merchantability, accuracy, sufficiency or completeness of, the information in this document or the materials used in and/ or discussed at, the presentation.

Certain industry, market and competitive position data contained in this presentation comes from official or third party sources. There is no guarantee of the accuracy or completeness of such data. While the Company reasonably believes that each of these publications, studies and surveys has been prepared by a reputable source, no member of the Group or their respective directors, officers, employees, agents, advisers or affiliates have independently verified the data. In addition, certain of the industry, market and competitive position data contained in this presentation comes from the Group's own internal research and estimates based on the knowledge and experience of the Group's management in the markets in which the Group operates. While the Company reasonably believes that such research and estimates are reasonable and reliable, they, and their underlying methodology and assumptions, have not been verified by any independent source for accuracy or completeness, and are subject to change. Accordingly, undue reliance should not be placed on any of the industry, market or competitive position data contained in this presentation.

The information, statements and opinions contained in this document and the materials used in and/ or discussed at, the presentation, do not constitute or form part of, and should not be construed as, any public offer under any applicable legislation or an offer to sell or solicitation of any offer to buy any securities or financial instruments or any advice or recommendation with respect to such securities or other financial instruments.

The distribution of this document in certain jurisdictions may be restricted by law. Recipients are required by the Group to inform themselves about and to observe any such restrictions. No liability to any person is accepted in relation to the distribution or possession of this document in any jurisdiction. The information, statements and opinions contained in this document and the materials used in and/ or discussed at, the presentation are subject to change.

Certain figures contained in this document, including financial information, may have been subject to rounding adjustments and foreign exchange conversions. Accordingly, in certain instances, the sum or percentage change of the numbers contained in this document may not conform exactly to the total figure given.

VIRGIN MONEY UK

VIRGIN MEYUK

Interim Financial Results 2021

